

SNAPSHOT

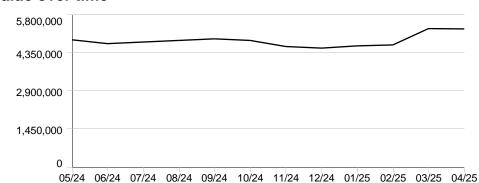
THE OHIO PROVIDER RESOURCE ASSOCIATION

APRIL 1, 2025 - APRIL 30, 2025 ACCOUNT NUMBER: 4809-6407

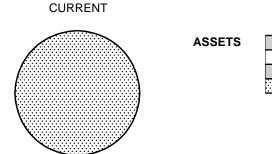
Progress summary

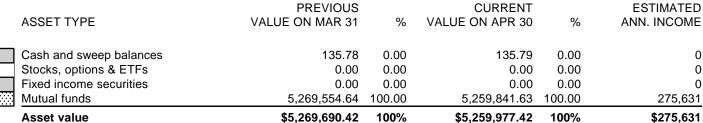
	THIS PERIOD	THIS YEAR
Opening value	\$5,269,690.42	\$4,531,573.07
Cash deposited	0.00	700,000.00
Securities deposited	0.00	0.00
Cash withdrawn	0.00	0.00
Securities withdrawn	0.00	0.00
Change in value	-9,713.00	28,404.35
Closing value	\$5,259,977.42	\$5,259,977.42

Value over time



Portfolio summary





SNAPSHOT I

THE OHIO PROVIDER RESOURCE ASSOCIATION

APRIL 1, 2025 - APRIL 30, 2025 ACCOUNT NUMBER: 4809-6407

	THIS PERIOD	THIS YEAR
Opening value of cash and sweep balances	\$135.78	
Deposits	0.00	700,000.00
Income and distributions	15,843.54	73,678.78
Net additions to cash	\$15,843.54	\$773,678.78
Securities purchased	-15,843.53	-778,676.49
Net subtractions from cash	-\$15,843.53	-\$778,676.49
Closing value of cash and sweep balances	\$135.79	

Income summary *

	THIS PERIOD	THIS YEAR
TAXABLE Money market/sweep funds	0.01	2.29
Ordinary dividends and ST capital gains	15,843.53	58,459.61
Total taxable income	\$15,843.54	\$58,461.90
Total federally tax-exempt income	\$0.00	\$0.00
Total income	\$15,843.54	\$58,461.90

^{*} Certain distributions made in the current year are reported as prior year income according to IRS regulations. This may cause a difference between Cash Flow and Income Summary totals.

Gain/loss summary

	UNREALIZED	THIS PERIOD REALIZED	THIS YEAR REALIZED
Short term (S)	-36,834.76	0.00	0.00
Long term (L)	165,788.44	0.00	0.00
Total	\$128,953.68	\$0.00	\$0.00



SNAPSHOT

THE OHIO PROVIDER RESOURCE ASSOCIATION

APRIL 1, 2025 - APRIL 30, 2025 ACCOUNT NUMBER: 4809-6407

Your Financial Advisor

TRI-OAK PRIVATE WEALTH 5747 PERIMETER
MANAGEMENT SUITE 240
Phone: 614-956-4180 DUBLIN, OH 43017

Account profile

Full account name: THE OHIO PROVIDER RESOURCE

ASSOCIATION

Account type: Brokerage Cash Services

Brokerage account number: 4809-6407
Brokerage Cash Services number: 1066761436
Tax status: Non-Profit

Investment objective/Risk tolerance:* MODERATE INCOME
Time horizon:* MODERATE (5-10 YEARS)

Liquidity needs:* MODERATE
Cost Basis Election: First in, First out

Sweep option: STANDARD BANK DEPOSIT

*For more information, please visit us at: www.wellsfargoadvisors.com/disclosures

Available funds

Your total available funds	\$135.79
Available for loan	0.00
Money market and sweep funds	135.79
Cash	0.00

Client service information

Client service: 800-266-6263

Website: www.wellsfargoadvisors.com

For your consideration

Go paperless. Accessing your account documents online is easy, secure, and costs nothing. Sign on at wellsfargoadvisors.com, go to Portfolio and select Statements & Docs, and then click on the Delivery Preferences link. Choose Paperless - All Docs or view your Delivery Settings details to select specific account documents for paperless delivery. If you do not have a Username and Password, visit wellsfargoadvisors.com/signup or call 1-877-879-2495 for enrollment assistance.

Document delivery status

Paper	Electronic
Χ	
Χ	
Χ	
Χ	
X	
	X X X X X

APRIL 1, 2025 - APRIL 30, 2025 ACCOUNT NUMBER: 4809-6407

Portfolio detail

Cash and Sweep Balances

Sweep Balances - You have the right, in the course of normal business operations, to withdraw balances in the Bank Deposit Sweep Program(s) or redeem shares of the money market mutual fund used in the sweep, subject to any open commitments in any of your accounts and have the proceeds returned to your accounts or remitted to you. The money market mutual funds in the sweep reserve the right to require one or more day's prior notice before permitting withdrawals.

Standard Bank Deposit Sweep - Consists of monies generally first held at Wells Fargo Bank, N.A. and (if amounts exceed \$250,000) at one or more Wells Fargo affiliated banks. Expanded Bank Deposit Sweep - Consists of monies held at Wells Fargo Bank, N.A. unless indicated otherwise on our public website and (if amounts exceed \$250,000) at one or more Wells Fargo affiliated or nonaffiliated banks.

Brokered Liquid Deposit - Consists of monies held at Wells Fargo Bank N.A., as described in the Brokered Liquid Deposit Disclosure.

Assets in the Bank Deposit Sweep Program and Brokered Liquid Deposit are not covered by SIPC, but are instead eligible for FDIC insurance of up to \$250,000 per depositor, per institution, in accordance with FDIC rules. Insurance is subject to FDIC rules, including for pass-through coverage, which require certain conditions to be satisfied for deposit insurance coverage to apply. Wells Fargo Clearing Services, LLC is not an FDIC-insured depository institution; FDIC deposit insurance only protects against the failure of an insured depository institution. Banking products and services provided by nonaffiliated banks and Wells Fargo Bank, N.A. Member FDIC. For additional information, please contact Your Financial Advisor.

DESCRIPTION	% OF ACCOUNT	ANNUAL PERCENTAGE YIELD EARNED*	CURRENT MARKET VALUE	ESTIMATED ANNUAL INCOME	
STANDARD BANK DEPOSIT Interest Period 04/01/25 - 04/30/25	0.00	0.090	135.79	0.00	
Total Cash and Sweep Balances	0.00		\$135.79	\$0.00	

^{*} APYE measures the total amount of the interest paid on an account based on the interest rate and the frequency of the compounding during the interest period. The annual percentage yield earned is expressed as an annualized rate, based on a 365 day year.

Bank Deposit Allocation

Monies on deposit at each bank are eligible for FDIC insurance of up to \$250,000 per depositor, per bank in accordance with FDIC rules. Insurance is subject to FDIC rules, including for pass-through coverage, which require certain conditions to be satisfied for deposit insurance coverage to apply. Wells Fargo Clearing Services, LLC is not an FDIC-insured depository institution; FDIC deposit insurance only protects against the failure of an insured depository institution. Banking products and services provided by nonaffiliated banks and Wells Fargo Bank, N.A. Member FDIC. In those instances where deposit balances exceed the maximum FDIC insurance limits, those deposits will be uninsured. Deposits at each bank are not held in your securities brokerage account and therefore not covered by SIPC. Settlement timing differences will cause balances displayed in this section to vary from those indicated in the Portfolio detail section due to activity that occurs after 2pm ET on the last business day of the month. For additional information, please contact Your Financial Advisor.

Total Bank Denosits		\$135.79	
WELLS FARGO NATIONAL BANK WEST	27389	135.79	04/30
DESCRIPTION	NUMBER	CURRENT VALUE	VALUE DATE
	FDIC CERT		AS OF



APRIL 1, 2025 - APRIL 30, 2025 ACCOUNT NUMBER: 4809-6407

Mutual Funds

If a portion of your fund position was converted, the 'Client Investment' value may include reinvestments from previously held positions.

Open End Mutual Funds

Open End Mutual Fund shares are priced at net asset value. Estimated Annual Income and Yield refer to Dividends and Interest Income only, and typically do not reflect Total return. Although retail and government money market funds seek to preserve a net asset value (NAV) of \$1.00 per share, in a negative interest rate environment, the fund's net asset value (NAV) may float to the nearest 1/100th of a cent (i.e., \$0.9999). When the NAV is floating, the value of your investment will fluctuate and lose value.

								ESTIMATED		
DESCRIPTION	% OF ACCOUNT	QUANTITY	ADJ PRICE/ ORIG PRICE	ADJ COST/ ORIG COST	CURRENT PRICE	CURRENT MARKET VALUE	UNREALIZED GAIN/LOSS	ANNUAL INCOME	ANNUAL YIELD (%)	
GOLDMAN SACH FINL SQUARE TREAS OBLIGS CLASS I FTOXX On Reinvestment Acquired 05/07/24 S nc Acquired 03/07/25 S nc Acquired 03/19/25 S nc Acquired 03/26/25 S nc Reinvestments S nc		4,813.39000 250,000 300,000 155,000 41,156.20000	1.00 1.00 1.00 1.00	4,813.39 250,000.00 300,000.00 155,000.00 41,156.20		4,813.39 250,000.00 300,000.00 155,000.00 41,156.20	0.00 0.00 0.00 0.00 0.00			
Total	14.28	750,969.59000	\$1.00	\$750,969.59	1.0000	\$750,969.59	\$0.00	\$32,292	4.30	
		Client Investment (Excluding Reinvestments) Gain/Loss on Client Investment (Including Reinvestments)			\$709,813.39 \$41,156.20					
PIMCO MORTGAGE OPPORTUNITIES & BOND FUND A PMZAX On Reinvestment			, 5	,		. ,				
Acquired 03/01/22 L		56,127.22200	10.67 10.69	599,360.72 600.000.00		523,666.98	-75,693.74			
Reinvestments L		8,456.11100	9.48 9.48	80,164.99 80,208.96		78,895.50	-1,269.49			
Reinvestments S		4,554.67200	9.31	42,441.98		42,495.10	53.12			
Total	12.26	69,138.00500	\$10.44 \$10.45	\$721,967.69 \$722,650.94	9.3300	\$645,057.58	-\$76,910.11	\$44,034	6.83	
		stment (Excluding Fon Client Investmer				\$600,00 \$45,05				

APRIL 1, 2025 - APRIL 30, 2025 ACCOUNT NUMBER: 4809-6407

Mutual Funds

Open End Mutual Funds continued

•								ESTIN	MATED
DESCRIPTION	% OF ACCOUNT	QUANTITY	ADJ PRICE/ ORIG PRICE	ADJ COST/ ORIG COST	CURRENT PRICE	CURRENT MARKET VALUE	UNREALIZED GAIN/LOSS	ANNUAL INCOME	ANNUAL YIELD (%)
PIMCO FUNDS PIMCO INCOME FD CLASS A									
PONAX On Reinvestment									
Acquired 07/31/17 L		12,404.34700	12.10 12.37	150,102.76 153,444.84		132,354.38	-17,748.38		
Acquired 02/19/19 L		12,562.81400	11.67 11.94	146,622.26 150,007.00		134,045.23	-12,577.03		
Acquired 03/25/19 L		8,333.33300	11.73 12.00	97,761.83 100,007.00		88,916.66	-8,845.17		
Acquired 05/01/19 L		8,298.75500	11.78 12.05	97,771.12 100,007.00		88,547.72	-9,223.40		
Acquired 01/24/20 L		5,128.20500	11.82 12.09	60,625.36 62,007.00		54,717.95	-5,907.41		
Acquired 02/02/23 L Acquired 06/26/24 S		46,511.62800 11,990.47600	10.75 10.50	500,007.00 125,907.00		496,279.07 127,938.38	-3,727.93 2,031.38		
Acquired 11/21/24 S Reinvestments L		66,225.16600 36,063.58400	10.57 11.29	700,007.00 407,387.24		706,622.50 384,798.45	6,615.50 -22,588.79		
Reinvestments S		9,672.46900	11.42 10.61	411,925.71 102,638.84		103,205.25	566.41		
Total	44.06	217,190.77700	\$11.00	\$2,388,830.41	10.6700	\$2,317,425.59	-\$71,404.82	\$134,137	5.79
			\$11.08	\$2,405,958.39					
		stment (Excluding F				\$1,891,39			
	Gain/Loss	on Client Investmer	nt (Including F	Reinvestments)		\$426,03	1.75		
PIMCO FDS PAC INVT MGMT SER TOTAL RETURN FD CL A PTTAX									
On Reinvestment									
Acquired 03/16/20 L		14,447.13700	10.38 10.47	150,088.87 151,261.52		125,112.20	-24,976.67		
Reinvestments L		2,419.07500	9.39 9.47	22,725.59 22,913.76		20,949.17	-1,776.42		
Reinvestments S		741.93200	8.58	6,372.70		6,425.15	52.45		



APRIL 1, 2025 - APRIL 30, 2025 ACCOUNT NUMBER: 4809-6407

Mutual Funds

Open End Mutual Funds continued

•								ESTIN	MATED
DESCRIPTION	% OF ACCOUNT	QUANTITY	ADJ PRICE/ ORIG PRICE	ADJ COST/ ORIG COST	CURRENT PRICE	CURRENT MARKET VALUE	UNREALIZED GAIN/LOSS	ANNUAL INCOME	ANNUAL YIELD (%)
Total	2.90	17,608.14400	\$10.18 \$10.25	\$179,187.16 \$180,547.98	8.6600	\$152,486.52	-\$26,700.64	\$6,515	4.27
	Client Inves	tment (Excluding F	Reinvestments	s)		\$151,26	1.52		
	Gain/Loss o	on Client Investmer	nt (Including F	Reinvestments)		\$1,22	5.00		
PIMCO FDS PAC INVT MGMT SER STOCKPLUS FD CLASS A PSPAX On Reinvestment Acquired 03/16/20 L Reinvestments L Reinvestments S		6,233.93600 2,510.98300 1,179.43200	6.71 10.07 11.15	41,829.71 25,298.02 13,157.93		63,274.45 25,486.47 11,971.24	21,444.74 188.45 -1,186.69		
Total	1.92	9,924.35100	\$8.09	\$80,285.66	10.1500	\$100,732.16	\$20,446.50	\$5,806	5.76
		Client Investment (Excluding Reinvestments) Gain/Loss on Client Investment (Including Reinvestments)			\$41,829.71 \$58,902.45				
PIMCO FDS PAC INVT MGT SER STOCKSPLUS ABSOLUTE RETURN FD CL A PTOAX On Reinvestment Acquired 12/21/18 L		18,454.44100	8.57	158,290.56		208,719.73	50,429.17		
Acquired 01/24/22 L Acquired 01/24/22 L Acquired 11/21/24 S Reinvestments L		9,319.66400 5,236.25200 23,166.02300 13,569.48600	8.67 10.73 10.73 12.95 11.10 11.12	160,007.00 100,000.00 56,184.98 300,007.00 150,737.63 150,902.46		105,405.39 59,222.01 262,007.71 153,470.90	5,405.39 3,037.03 -37,999.29 2,733.27		
Reinvestments S		6,746.17000	12.32	83,131.34		76,299.18	-6,832.16		
Total	16.45	76,492.03600	\$11.09 \$11.12	\$848,351.51 \$850,232.78	11.3100	\$865,124.92	\$16,773.41	\$47,043	5.44
		stment (Excluding Fon Client Investmer				\$616,19 \$248,92			

APRIL 1, 2025 - APRIL 30, 2025 ACCOUNT NUMBER: 4809-6407

Mutual Funds

Open End Mutual Funds continued

•								ESTIN	MATED
DESCRIPTION	% OF ACCOUNT	QUANTITY	ADJ PRICE/ ORIG PRICE	ADJ COST/ ORIG COST	CURRENT PRICE	CURRENT MARKET VALUE	UNREALIZED GAIN/LOSS	ANNUAL INCOME	ANNUAL YIELD (%)
VANGUARD INDEX VANGUARD 500 INDEX FD ADMIRAL SHS VFIAX On Reinvestment Acquired 04/28/14 L nc		724.42800	172.54	125,000.00		372,500.87	247,500.87		
Acquired 03/22/17 L nc Acquired 06/23/17 L nc		3.36600 3.29400	216.29 224.70	728.05 740.17		1,730.80 1.693.77	1,002.75 953.60		
Reinvestments L Reinvestments S		90.42700 10.93400	321.47 526.58	29,069.98 5,757.73		46,497.58 5,622.25	17,427.60 -135.48		
Total	8.14	832.44900	\$193.76	\$161,295.93	514.2000	\$428,045.27	\$266,749.34	\$5,805	1.36
	Client Investment (Excluding Reinvestments) Gain/Loss on Client Investment (Including Reinvestments)				\$126,46 \$301,57				
Total Open End Mutual Funds	100.00			\$5,130,887.95 \$5,151,941.27		\$5,259,841.63	\$128,953.68	\$275,631	5.24
Total Mutual Funds	100.00			\$5,130,887.95 \$5,151,941.27		\$5,259,841.63	\$128,953.68	\$275,631	5.24

nc Cost information for this tax lot is not covered by IRS reporting requirements. Unless indicated, cost for all other lots will be reported to the IRS.

Activity detail

Income and distributions

DATE	ACCOUNT TYPE	TRANSACTION	QUANTITY	DESCRIPTION	PRICE	AMOUNT
04/01	Cash	DIVIDEND		GOLDMAN SACH FINL SQUARE TREAS OBLIGS CLASS I 033125 749,669.59000 AS OF 3/31/25		1,300.00
04/01	Cash	DIVIDEND		PIMCO MORTGAGE OPPORTUNITIES & BOND FUND A 033125 68,832.38700 AS OF 3/31/25		2,854.47



APRIL 1, 2025 - APRIL 30, 2025 ACCOUNT NUMBER: 4809-6407

Activity detail continued

Incom	e and distribution	ons				
DATE	ACCOUNT TYPE	TRANSACTION	QUANTITY	DESCRIPTION	PRICE	AMOUNT
04/01	Cash	DIVIDEND		PIMCO FUNDS		11,116.61
				PIMCO INCOME FD CLASS A		
				033125 216,151.84100		
				AS OF 3/31/25		
04/01	Cash	DIVIDEND		PIMCO FDS PAC INVT		572.45
				MGMT SER TOTAL RETURN		
				FD CL A		
				033125 17,542.19400		
				AS OF 3/31/25		
04/30	Cash	INTEREST		STANDARD BANK DEPOSIT		0.01
				043025 135		
				Total Income and distributions:		\$15,843.54
Secur	ities purchased					
DATE	ACCOUNT TYPE	TRANSACTION	QUANTITY	DESCRIPTION	PRICE	AMOUNT
04/01	Cash	REINVEST DIV	1,300.00000	GOLDMAN SACH FINL		-1,300.00
				SQUARE TREAS OBLIGS		
				CLASSI		
				REINVEST AT 1.000		
04/01	Cash	REINVEST DIV	305.61800	PIMCO		-2,854.47
				MORTGAGE OPPORTUNITIES & BOND FUND A		
				REINVEST AT 9.340		
04/01	Cash	REINVEST DIV	1,038.93600	PIMCO FUNDS		-11,116.61
0-7/01	Casii	KENVEOT BIV	1,030.93000	PIMCO INCOME FD		-11,110.01
				CLASS A		
				REINVEST AT 10.700		
04/01	Cash	REINVEST DIV	65.95000	PIMCO FDS PAC INVT		-572.45
				MGMT SER TOTAL RETURN		
				FD CL A		
				REINVEST AT 8.680		

Total Securities purchased:

-\$15,843.53

APRIL 1, 2025 - APRIL 30, 2025 ACCOUNT NUMBER: 4809-6407

Cash sweep activity

Our Cash Sweep program allows you to earn a return on the idle cash balances in your account by automatically investing such balances into one of our cash sweep options. These 'sweep transactions' may represent a net amount for the day and occur on settlement date. The following section displays transfers into and out of your sweep option. Transactions displayed here are Transfer To, Transfer From and Reinvested Dividends and Interest. These transaction amounts are not included in your cash flow summary.

DATE	TRANSACTION	DESCRIPTION	AMOUNT	DATE	TRANSACTION	DESCRIPTION	,	AMOUNT
04/01		BEGINNING BALANCE	135.78	04/30		ENDING BALANCE		135.79
04/30	REINVEST INT	STANDARD BANK DEPOSIT	0.01					

Bank Deposits Through Teller

April 1 - April 30

Wells Fargo Bank, N.A. (Member FDIC)

Account number 1066761436

Questions? Call us at 1-800-266-6263

Deposits made in a bank branch on the last business day of the month will typically appear on your next statement. Wells Fargo Clearing Services, LLC is not an FDIC-insured depository institution; FDIC deposit insurance only protects against the failure of an insured depository institution. Banking products and services provided by Wells Fargo Bank, N.A. Member FDIC.

DATE	TRANSACTION	DESCRIPTION	AMOUNT	BANK BALANCE
04/01		BEGINNING BALANCE		\$0.00
04/30		ENDING BALANCE		\$0.00