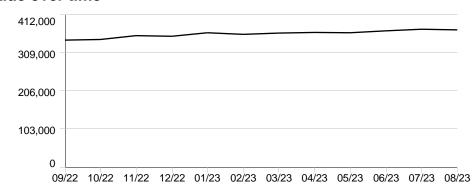


AUGUST 1, 2023 - AUGUST 31, 2023 ACCOUNT NUMBER: 2188-6115

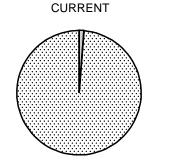
Progress summary

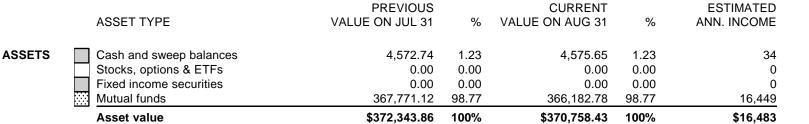
Closing value	\$370,758.43	\$370,758.43
Change in value	-1,585.43	17,305.01
Securities withdrawn	0.00	0.00
Cash withdrawn	0.00	0.00
Securities deposited	0.00	0.00
Cash deposited	0.00	0.00
Opening value	\$372,343.86	\$353,453.42
	THIS PERIOD	THIS YEAR

Value over time



Portfolio summary





SNAPSHOT

-30,507.40

-\$30,447.23

THE OPRA FOUNDATION

AUGUST 1, 2023 - AUGUST 31, 2023 ACCOUNT NUMBER: 2188-6115

0.00

\$0.00

Cash flow summary			THIS PERIOD	THIS YEAR
•	Opening value of cash and sweep balances		\$4,572.74	
	Income and distributions		1,447.46	10,905.56
	Net additions to cash		\$1,447.46	\$10,905.56
	Securities purchased		-1,444.55	-10,876.22
	Net subtractions from cash		-\$1,444.55	-\$10,876.22
	Closing value of cash and sweep balances		\$4,575.65	
Income summary *			THIS PERIOD	THIS YEAR
TAXABLE	Money market/sweep funds		2.91	22.76
	Ordinary dividends and ST capital gains		1,444.55	9,611.70
	Total taxable income		\$1,447.46	\$9,634.46
	Total federally tax-exempt income		\$0.00	\$0.00
	Total income		\$1,447.46	\$9,634.46
	* Certain distributions made in the current year are reported as programmary totals.	ior year income according to	o IRS regulations. This may cause a difference be	etween Cash Flow and Income
Gain/loss summary		UNREALIZED	THIS PERIOD REALIZED	THIS YEAR REALIZED
•	Short term (S)	60.17	0.00	0.00

Long term (L)
Total

0.00

\$0.00



AUGUST 1, 2023 - AUGUST 31, 2023 ACCOUNT NUMBER: 2188-6115

Your Financial Advisor

TRI-OAK PRIVATE WEALTH 5747 PERIMETER MANAGEMENT SUITE 240

Phone: 614-956-4180 DUBLIN, OH 43017

Account profile

Full account name: THE OPRA FOUNDATION Account type: Brokerage Cash Services

Brokerage account number: 2188-6115
Brokerage Cash Services number: 7149855285
Tax status: Non-Profit

Investment objective/Risk tolerance:* MODERATE INCOME
Time horizon:* MODERATE (5-10 YEARS)

Liquidity needs:* MODERATE
Cost Basis Election: First in, First out

Sweep option: STANDARD BANK DEPOSIT

*For more information, please visit us at: www.wellsfargoadvisors.com/disclosures

Available funds

Your total available funds	\$4,575.65
Available for loan	0.00
Money market and sweep funds	4,575.65
Cash	0.00

Client service information

Client service: 800-266-6263

Website: www.wellsfargoadvisors.com

For your consideration

Go paperless. Accessing your account documents online is easy, secure, and costs nothing. Sign on at wellsfargoadvisors.com, go to Portfolio and select Statements & Docs, and then click on the Delivery Preferences link. Choose Paperless - All Docs or view your Delivery Settings details to select specific account documents for paperless delivery. If you do not have a Username and Password, visit wellsfargoadvisors.com/signup or call 1-877-879-2495 for enrollment assistance.

Document delivery status

•	Paper	Electronic
Statements:	X	
Trade confirmations:	X	
Tax documents:	X	
Shareholder communications:	X	
Other documents:	X	

AUGUST 1, 2023 - AUGUST 31, 2023 ACCOUNT NUMBER: 2188-6115

Portfolio detail

Cash and Sweep Balances

Sweep Balances - You have the right, in the course of normal business operations, to withdraw balances in the Bank Deposit Sweep Program(s) or redeem shares of the money market mutual fund used in the sweep, subject to any open commitments in any of your accounts and have the proceeds returned to your accounts or remitted to you. The money market mutual funds in the sweep reserve the right to require one or more day's prior notice before permitting withdrawals.

Standard Bank Deposit Sweep - Consists of monies generally first held at Wells Fargo Bank, N.A. and (if amounts exceed \$250,000) at one or more Wells Fargo affiliated banks. Expanded Bank Deposit Sweep - Consists of monies held at Wells Fargo Bank, N.A. unless indicated otherwise on our public website and (if amounts exceed \$250,000) at one or more Wells Fargo affiliated or nonaffiliated banks.

Brokered Liquid Deposit - Consists of monies held at one or more nonaffiliated and Wells Fargo affiliated banks.

Assets in the Bank Deposit Sweep Program and Brokered Liquid Deposit are not covered by SIPC, but are instead eligible for FDIC insurance of up to \$250,000 per depositor, per institution, in accordance with FDIC rules. For additional information, please contact Your Financial Advisor.

DESCRIPTION	% OF ACCOUNT	ANNUAL PERCENTAGE YIELD EARNED*	CURRENT MARKET VALUE	ESTIMATED ANNUAL INCOME	
STANDARD BANK DEPOSIT	1.23	0.752	4,575.65	34.00	
Interest Period 08/01/23 - 08/31/23					
Total Cash and Sweep Balances	1.23		\$4,575.65	\$34.00	

^{*} APYE measures the total amount of the interest paid on an account based on the interest rate and the frequency of the compounding during the interest period. The annual percentage yield earned is expressed as an annualized rate, based on a 365 day year.

Bank Deposit Allocation

Monies on deposit at each bank are eligible for FDIC insurance of up to \$250,000 per depositor, per bank in accordance with FDIC rules. In those instances where deposit balances exceed the maximum FDIC insurance limits, those deposits will be uninsured. Deposits at each bank are not held in your securities brokerage account and therefore not covered by SIPC. Settlement timing differences will cause balances displayed in this section to vary from those indicated in the Portfolio detail section due to activity that occurs after 2pm ET on the last business day of the month. For additional information, please contact Your Financial Advisor.

Total Bank Deposits		\$4,575.65	
WELLS FARGO NATIONAL BANK WEST	27389	4,575.65	08/31
DESCRIPTION	FDIC CERT NUMBER	CURRENT VALUE	AS OF VALUE DATE



AUGUST 1, 2023 - AUGUST 31, 2023 ACCOUNT NUMBER: 2188-6115

Mutual Funds

If a portion of your fund position was converted, the 'Client Investment' value may include reinvestments from previously held positions.

Open End Mutual Funds

Open End Mutual Fund shares are priced at net asset value. Estimated Annual Income and Yield refer to Dividends and Interest Income only, and typically do not reflect Total return.

							ESTIN	MATED
% OF ACCOUNT	QUANTITY	ADJ PRICE/ ORIG PRICE	ADJ COST/ ORIG COST	CURRENT PRICE	CURRENT MARKET VALUE	UNREALIZED GAIN/LOSS	ANNUAL INCOME	ANNUAL YIELD (%)
	173.76600 149.40900 10.92700	62.58 37.40 38.68	10,875.57 5,588.43 422.66		7,503.21 6,451.48 471.83	-3,372.36 863.05 49.17		
3.89	334.10200	\$50.54	\$16,886.66	43.1800	\$14,426.52	-\$2,460.14	\$437	3.03
	` •		•					
	102.25500	40.24	0.490.94		44.465.24	4 694 52		
	33.81800 2.71900	73.98 66.41	2,502.13 180.59		2,491.71 200.34	4,684.53 -10.42 19.75		
4.55	228.79200	\$53.16	\$12,163.53	73.6800	\$16,857.39	\$4,693.86	\$183	1.08
	` •		•		. ,			
	485.14300 0.61400 2.20700 2.21100 2.21400 2.21200 2.22400	11.98 12.11 12.19 12.23 12.27 12.33 12.35	5,816.86 7.44 26.92 27.06 27.17 27.29 27.47		5,040.63 6.38 22.93 22.97 23.00 22.98 23.11	-776.23 -1.06 -3.99 -4.09 -4.17 -4.31 -4.36		
	3.89 Client Investi Gain/Loss or	173.76600 149.40900 10.92700 3.89 334.10200 Client Investment (Excluding F Gain/Loss on Client Investment 192.25500 33.81800 2.71900 4.55 228.79200 Client Investment (Excluding F Gain/Loss on Client Investment) 485.14300 0.61400 2.20700 2.21100 2.21400 2.21200	173.76600 62.58 149.40900 37.40 10.92700 38.68 3.89 334.10200 \$50.54 Client Investment (Excluding Reinvestments Gain/Loss on Client Investment (Including Reinvestment (Including Reinvestme	173.76600	173.76600	173.76600 62.58 10.875.57 7,503.21 149.40900 37.40 5,588.43 6,451.48 10.92700 38.68 422.66 471.83 3.89 334.10200 \$50.54 \$16,886.66 43.1800 \$14,426.52 Client Investment (Excluding Reinvestments) \$10.875 Gain/Loss on Client Investment (Including Reinvestments) \$3,556 192.25500 49.31 9,480.81 14,165.34 33.81800 73.98 2,502.13 2,491.71 2.71900 66.41 180.59 200.34 4.55 228.79200 \$53.16 \$12,163.53 73.6800 \$16,857.39 Client Investment (Excluding Reinvestments) \$9,486 Gain/Loss on Client Investment (Including Reinvestments) \$7,376 485.14300 11.98 5,816.86 5,040.63 0.61400 12.11 7.44 6.38 2.20700 12.19 26.92 22.93 2.21100 12.23 27.06 22.97 2.21400 12.27 27.17 23.00 2.21200 12.33 27.29 22.98	173.76600	Note

AUGUST 1, 2023 - AUGUST 31, 2023 ACCOUNT NUMBER: 2188-6115

Mutual Funds

Open End Mutual Funds continued

								ESTIN	MATED
DESCRIPTION	% OF ACCOUNT	QUANTITY	ADJ PRICE/ ORIG PRICE	ADJ COST/ ORIG COST	CURRENT PRICE	CURRENT MARKET VALUE	UNREALIZED GAIN/LOSS	ANNUAL INCOME	ANNUAL YIELD (%)
Reinvestments L		144.45500	11.66 11.86	1,684.58 1,713.80		1,500.88	-183.70		
Reinvestments S		47.94500	10.42	499.96		498.16	-1.80		
Total	1.93	689.22500	\$11.82 \$11.86	\$8,144.75 \$8,173.97	10.3900	\$7,161.04	-\$983.71	\$449	6.27
	Client Inves	tment (Excluding F	Reinvestments	s)		\$5,96	0.21		
	Gain/Loss of	on Client Investmer	nt (Including F	Reinvestments)		\$1,20	0.83		
PIMCO FUNDS PIMCO INCOME FD CLASS A PONAX On Reinvestment Acquired 02/22/17 L nc Acquired 03/01/17 L nc Acquired 04/03/17 L nc		9,266.40700 8.39900 38.95800	12.16 12.20 12.24	112,679.51 102.47 476.85		96,277.97 87.27 404.77	-16,401.54 -15.20 -72.08		
Acquired 05/01/17 L nc		39.01900	12.26	478.76		405.41	-73.35		
Acquired 06/01/17 L nc Acquired 07/03/17 L nc		38.96000 39.09600	12.34 12.34	480.77 482.83		404.79 406.21	-75.98 -76.62		
Acquired 01/13/20 L		4,966.88700	11.81 12.08	58,668.78 60,007.00		51,605.95	-7,062.83		
Reinvestments L		3,047.52800	11.65 11.82	35,525.32 36,032.61		31,663.82	-3,861.50		
Reinvestments S		1,229.85100	10.42	12,823.62		12,778.15	-45.47		
Total	52.33	18,675.10500	\$11.87 \$11.97	\$221,718.91 \$223,564.42	10.3900	\$194,034.34	-\$27,684.57	\$11,373	5.86
	Client Inves	tment (Excluding F	Reinvestments	s)		\$174,70	8.19		
	Gain/Loss of	on Client Investmer	nt (Including F	Reinvestments)		\$19,32	6.15		
PIMCO FDS PAC INVT MGMT SER SHORT TERM FD CLASS A PSHAX On Reinvestment Acquired 02/23/17 L nc Acquired 03/01/17 L nc Acquired 05/01/17 L nc Acquired 05/01/17 L nc		11,405.29500 2.22900 13.88600 13.25200	9.82 9.82 9.81 9.83	112,000.00 21.89 136.36 130.27		108,920.57 21.29 132.61 126.56	-3,079.43 -0.60 -3.75 -3.71		
Acquired 06/01/17 L nc		14.06300	9.82	138.10		134.30	-3.80		

COTINANTED



THE OPRA FOUNDATION

AUGUST 1, 2023 - AUGUST 31, 2023 ACCOUNT NUMBER: 2188-6115

Mutual Funds

Open End Mutual Funds continued

								ESTIN	MATED
DESCRIPTION	% OF ACCOUNT	QUANTITY	ADJ PRICE/ ORIG PRICE	ADJ COST/ ORIG COST	CURRENT PRICE	CURRENT MARKET VALUE	UNREALIZED GAIN/LOSS	ANNUAL INCOME	ANNUAL YIELD (%)
Acquired 07/03/17 L nc Reinvestments L Reinvestments S		15.57700 971.49100 600.31800	9.84 9.79 9.48	153.43 9,518.24 5,694.52		148.76 9,277.73 5,733.04	-4.67 -240.51 38.52		
Total	33.58	13,036.11100	\$9.80	\$127,792.81	9.5500	\$124,494.86	-\$3,297.95	\$3,976	3.19
	Client Investment (Excluding Reinvestments) Gain/Loss on Client Investment (Including Reinvestments)				\$112,580.05 \$11,914.81				
PIMCO FDS PAC INVT MGT SER STOCKSPLUS ABSOLUTE RETURN FD CL A PTOAX									
Acquired 01/24/20 L	2.48	899.28100	11.03 11.12	9,923.35 10,007.00	10.2400	9,208.63	-714.72	31	0.33
Total Open End Mutual Funds	98.77			\$396,630.01 \$398,588.39		\$366,182.78	-\$30,447.23	\$16,449	4.49
Total Mutual Funds	98.77			\$396,630.01 \$398,588.39		\$366,182.78	-\$30,447.23	\$16,449	4.49

nc Cost information for this tax lot is not covered by IRS reporting requirements. Unless indicated, cost for all other lots will be reported to the IRS.

Activity detail

Income and distributions

DATE	ACCOUNT TYPE	TRANSACTION	QUANTITY	DESCRIPTION	PRICE	AMOUNT
08/01	Cash	DIVIDEND		PIMCO FDS INCOME FD INSTL CL 073123 685.62800 AS OF 7/31/23		37.70
08/01	Cash	DIVIDEND		PIMCO FUNDS PIMCO INCOME FD CLASS A 073123 18,583.70900 AS OF 7/31/23		957.83

AUGUST 1, 2023 - AUGUST 31, 2023 ACCOUNT NUMBER: 2188-6115

Activity detail continued

Income and distributions

DATE	ACCOUNT TYPE	TRANSACTION	QUANTITY	DESCRIPTION	PRICE	AMOUNT
08/01	Cash	DIVIDEND		PIMCO FDS PAC INVT MGMT SER SHORT TERM FD CLASS A 073123 12,989.04400 AS OF 7/31/23		449.02
08/31	Cash	INTEREST		STANDARD BANK DEPOSIT 083123 4,572		2.91
				Total Income and distributions:		\$1,447.46
Secur	ities purchased					
DATE	ACCOUNT TYPE	TRANSACTION	QUANTITY	DESCRIPTION	PRICE	AMOUNT
08/01	Cash	REINVEST DIV	3.59700	PIMCO FDS INCOME FD INSTL CL REINVEST AT 10.480		-37.70
08/01	Cash	REINVEST DIV	91.39600	PIMCO FUNDS PIMCO INCOME FD CLASS A REINVEST AT 10.480		-957.83
08/01	Cash	REINVEST DIV	47.06700	PIMCO FDS PAC INVT MGMT SER SHORT TERM FD CLASS A REINVEST AT 9.540		-449.02
				Total Securities purchased:		-\$1,444.55

Cash sweep activity

Our Cash Sweep program allows you to earn a return on the idle cash balances in your account by automatically investing such balances into one of our cash sweep options. These 'sweep transactions' may represent a net amount for the day and occur on settlement date. The following section displays transfers into and out of your sweep option. Transactions displayed here are Transfer To, Transfer From and Reinvested Dividends and Interest. These transaction amounts are not included in your cash flow summary.

DATE	TRANSACTION	DESCRIPTION	AMOUNT	DATE	TRANSACTION	DESCRIPTION	AMOUNT
08/01		BEGINNING BALANCE	4,572.74	08/31		ENDING BALANCE	4,575.65
08/31	RFINVEST INT	STANDARD BANK DEPOSIT	2 91				



AUGUST 1, 2023 - AUGUST 31, 2023 ACCOUNT NUMBER: 2188-6115

Bank Deposits Through Teller

August 1 - August 31

Wells Fargo Bank, N.A. (Member FDIC)

Account number 7149855285

Questions? Call us at 1-800-266-6263

Deposits made in a bank branch on the last business day of the month will typically appear on your next statement.

DATE	TRANSACTION	DESCRIPTION	AMOUNT	BANK BALANCE
08/01		BEGINNING BALANCE		\$0.00
08/31		ENDING BALANCE		\$0.00

