

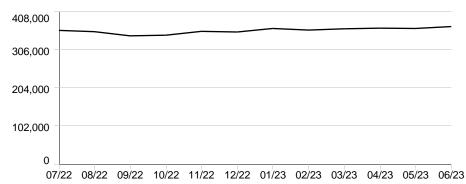
# SNAPSHOT THE OPRA FOUNDATION

JUNE 1, 2023 - JUNE 30, 2023 ACCOUNT NUMBER: 2188-6115

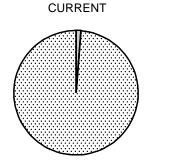
### **Progress summary**

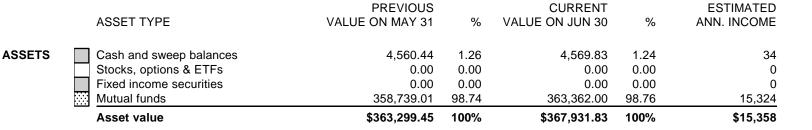
| Closing value        | \$367,931.83 | \$367,931.83 |
|----------------------|--------------|--------------|
| Change in value      | 4,632.38     | 14,478.41    |
| Securities withdrawn | 0.00         | 0.00         |
| Cash withdrawn       | 0.00         | 0.00         |
| Securities deposited | 0.00         | 0.00         |
| Cash deposited       | 0.00         | 0.00         |
| Opening value        | \$363,299.45 | \$353,453.42 |
|                      | THIS PERIOD  | THIS YEAR    |

### Value over time



### **Portfolio summary**





## **SNAPSHOT**

-30,381.96

-\$30,350.89

#### THE OPRA FOUNDATION

JUNE 1, 2023 - JUNE 30, 2023 ACCOUNT NUMBER: 2188-6115

0.00

\$0.00

| Cash flow summary |  |                                  | THIS PERIOD                                    | THIS YEAR                  |
|-------------------|--|----------------------------------|--|----------------------------|
|                   | Opening value of cash and sweep balances   |                                  | \$4,560.44                                     |                            |
|                   | Income and distributions   |                                  | 1,428.58                                       | 7,982.62                   |
|                   | Net additions to cash  |                                  | \$1,428.58                                     | \$7,982.62                 |
|                   | Securities purchased   |                                  | -1,419.19                                      | -7,959.10                  |
|                   | Net subtractions from cash   |                                  | -\$1,419.19                                    | -\$7,959.10                |
|                   | Closing value of cash and sweep balances   |                                  | \$4,569.83                                     |                            |
| Income summary *  |  |                                  | THIS PERIOD                                    | THIS YEAR                  |
| TAXABL            | E Money market/sweep funds   |                                  | 2.81   | 16.94                      |
|                   | Ordinary dividends and ST capital gains  |                                  | 1,425.77                                       | 6,694.58                   |
|                   | Total taxable income   |                                  | \$1,428.58                                     | \$6,711.52                 |
|                   | Total federally tax-exempt income  |                                  | \$0.00   | \$0.00                     |
|                   | Total income   |                                  | \$1,428.58                                     | \$6,711.52                 |
|                   | * Certain distributions made in the current year are reported as p Summary totals. | rior year income according to If | RS regulations. This may cause a difference be | tween Cash Flow and Income |
| Gain/loss summary |  | UNREALIZED                       | THIS PERIOD REALIZED                           | THIS YEAR REALIZED         |
| •                 | Short term (S)   | 31.07                            | 0.00   | 0.00                       |

Long term (L)

Total

0.00

\$0.00



JUNE 1, 2023 - JUNE 30, 2023 ACCOUNT NUMBER: 2188-6115

#### **Your Financial Advisor**

TRI-OAK PRIVATE WEALTH 5747 PERIMETER MANAGEMENT SUITE 240

Phone: 614-956-4180 DUBLIN, OH 43017

### **Account profile**

Full account name: THE OPRA FOUNDATION Account type: Brokerage Cash Services

Brokerage account number: 2188-6115
Brokerage Cash Services number: 7149855285
Tax status: Non-Profit

Investment objective/Risk tolerance:\* MODERATE INCOME
Time horizon:\* MODERATE (5-10 YEARS)

Liquidity needs:\* MODERATE
Cost Basis Election: First in, First out

Sweep option: STANDARD BANK DEPOSIT

\*For more information, please visit us at: www.wellsfargoadvisors.com/disclosures

#### **Available funds**

| Your total available funds   | \$4,569.83 |
|------------------------------|------------|
| Available for loan           | 0.00       |
| Money market and sweep funds | 4,569.83   |
| Cash                         | 0.00       |

#### Client service information

Client service: 800-266-6263

Website: www.wellsfargoadvisors.com

#### For your consideration

Go paperless. Accessing your account documents online is easy, secure, and costs nothing. Sign on at wellsfargoadvisors.com, go to Portfolio and select Statements & Docs, and then click on the Delivery Preferences link. Choose Paperless - All Docs or view your Delivery Settings details to select specific account documents for paperless delivery. If you do not have a Username and Password, visit wellsfargoadvisors.com/signup or call 1-877-879-2495 for enrollment assistance.

#### **Document delivery status**

|                             | rapei | Electronic |
|-----------------------------|-------|------------|
| Statements:                 | X     |            |
| Trade confirmations:        | X     |            |
| Tax documents:              | X     |            |
| Shareholder communications: | X     |            |
| Other documents:            | Χ     |            |

JUNE 1, 2023 - JUNE 30, 2023 ACCOUNT NUMBER: 2188-6115

#### Portfolio detail

#### **Cash and Sweep Balances**

Sweep Balances - You have the right, in the course of normal business operations, to withdraw balances in the Bank Deposit Sweep Program(s) or redeem shares of the money market mutual fund used in the sweep, subject to any open commitments in any of your accounts and have the proceeds returned to your accounts or remitted to you. The money market mutual funds in the sweep reserve the right to require one or more day's prior notice before permitting withdrawals.

Standard Bank Deposit Sweep - Consists of monies generally first held at Wells Fargo Bank, N.A. and (if amounts exceed \$250,000) at one or more Wells Fargo affiliated banks. Expanded Bank Deposit Sweep - Consists of monies held at Wells Fargo Bank, N.A. unless indicated otherwise on our public website and (if amounts exceed \$250,000) at one or more Wells Fargo affiliated or nonaffiliated banks.

Brokered Liquid Deposit - Consists of monies held at one or more nonaffiliated and Wells Fargo affiliated banks.

Assets in the Bank Deposit Sweep Program and Brokered Liquid Deposit are not covered by SIPC, but are instead eligible for FDIC insurance of up to \$250,000 per depositor, per institution, in accordance with FDIC rules. For additional information, please contact Your Financial Advisor.

| DESCRIPTION                         | % OF<br>ACCOUNT | ANNUAL PERCENTAGE YIELD EARNED* | CURRENT<br>MARKET VALUE | ESTIMATED<br>ANNUAL INCOME |  |
|-------------------------------------|-----------------|---------------------------------|-------------------------|----------------------------|--|
| STANDARD BANK DEPOSIT               | 1.24            | 0.752                           | 4,569.83                | 34.00                      |  |
| Interest Period 06/01/23 - 06/30/23 |                 |                                 |                         |                            |  |
| Total Cash and Sweep Balances       | 1.24            |                                 | \$4,569.83              | \$34.00                    |  |

<sup>\*</sup> APYE measures the total amount of the interest paid on an account based on the interest rate and the frequency of the compounding during the interest period. The annual percentage yield earned is expressed as an annualized rate, based on a 365 day year.

#### **Bank Deposit Allocation**

Monies on deposit at each bank are eligible for FDIC insurance of up to \$250,000 per depositor, per bank in accordance with FDIC rules. In those instances where deposit balances exceed the maximum FDIC insurance limits, those deposits will be uninsured. Deposits at each bank are not held in your securities brokerage account and therefore not covered by SIPC. Settlement timing differences will cause balances displayed in this section to vary from those indicated in the Portfolio detail section due to activity that occurs after 2pm ET on the last business day of the month. For additional information, please contact Your Financial Advisor.

| DESCRIPTION                    | FDIC CERT<br>NUMBER | CURRENT VALUE | AS OF<br>VALUE DATE |
|--------------------------------|---------------------|---------------|---------------------|
| WELLS FARGO NATIONAL BANK WEST | 27389               | 4,568.80      | 06/30               |
| WELLS FARGO BANK, N.A.         | 3511                | 1.03          | 06/30               |
| Total Bank Deposits            |                     | \$4,569.83    |                     |



JUNE 1, 2023 - JUNE 30, 2023 ACCOUNT NUMBER: 2188-6115

#### **Mutual Funds**

If a portion of your fund position was converted, the 'Client Investment' value may include reinvestments from previously held positions.

#### **Open End Mutual Funds**

Open End Mutual Fund shares are priced at net asset value. Estimated Annual Income and Yield refer to Dividends and Interest Income only, and typically do not reflect Total return.

|                 |  |  |   |                  |  |   | EST  | IMATED   |
|-----------------|--|--|---|------------------|--|---|--|--|
| % OF<br>ACCOUNT | QUANTITY   | ADJ PRICE/<br>ORIG PRICE   | ADJ COST/<br>ORIG COST  | CURRENT<br>PRICE | CURRENT<br>MARKET VALUE                              | UNREALIZED<br>GAIN/LOSS   | ANNUAL<br>INCOME   | ANNUAL<br>YIELD (%)  |
|                 |  |  |   |                  |  |   |  |  |
|                 | 173.76600<br>149.40900<br>10.92700                               | 62.58<br>37.40<br>38.68  | 10,875.57<br>5,588.43<br>422.66   |                  | 7,576.19<br>6,514.23<br>476.42                       | -3,299.38<br>925.80<br>53.76  |  |  |
| 3.96            | 334.10200  | \$50.54  | \$16,886.66   | 43.6000          | \$14,566.84  | -\$2,319.82   | \$437  | 3.00   |
|                 | ` •  |  | •   |                  |  |   |  |  |
|                 |  |  |   |                  |  |   |  |  |
|                 | 192.25500<br>33.81800<br>2.71900                                 | 49.31<br>73.98<br>66.41  | 9,480.81<br>2,502.13<br>180.59  |                  | 14,246.09<br>2,505.91<br>201.48                      | 4,765.28<br>3.78<br>20.89   |  |  |
| 4.61            | 228.79200  | \$53.16  | \$12,163.53   | 74.1000          | \$16,953.48  | \$4,789.95  | \$183  | 1.08   |
|                 | ` •  |  | •   |                  | . ,  |   |  |  |
|                 | 485.14300<br>0.61400<br>2.20700<br>2.21100<br>2.21400<br>2.21200 | 11.98<br>12.11<br>12.19<br>12.23<br>12.27<br>12.33   | 5,816.86<br>7.44<br>26.92<br>27.06<br>27.17<br>27.29  |                  | 5,050.34<br>6.39<br>22.97<br>23.02<br>23.05<br>23.03 | -766.52<br>-1.05<br>-3.95<br>-4.04<br>-4.12<br>-4.32  |  |  |
|                 | 3.96 Client Investi Gain/Loss or                                 | 173.76600 149.40900 10.92700 3.96 334.10200 Client Investment (Excluding F Gain/Loss on Client Investment 192.25500 33.81800 2.71900 4.61 228.79200 Client Investment (Excluding F Gain/Loss on Client Investment) 485.14300 0.61400 2.20700 2.21100 2.21400 | 173.76600 62.58 149.40900 37.40 10.92700 38.68 3.96 334.10200 \$50.54  Client Investment (Excluding Reinvestments Gain/Loss on Client Investment (Including Reinvestment (Including Reinvestmen | 173.76600        | 173.76600  | 173.76600   62.58   10,875.57   7,576.19     149.40900   37.40   5,588.43   6,514.23     10.92700   38.68   422.66   476.42     3.96   334.10200   \$50.54   \$16,886.66   43.6000   \$14,566.84     Client Investment (Excluding Reinvestments)   \$10,875.57     Gain/Loss on Client Investment (Including Reinvestments)   \$3,695     192.25500   49.31   9,480.81   14,246.09     33.81800   73.98   2,502.13   2,505.91     2.71900   66.41   180.59   201.48     4.61   228.79200   \$53.16   \$12,163.53   74.1000   \$16,953.48     Client Investment (Excluding Reinvestments)   \$9,480     Gain/Loss on Client Investment (Including Reinvestments)   \$7,475     485.14300   11.98   5,816.86   5,050.34     0.61400   12.11   7.44   6.39     2.20700   12.19   26.92   22.97     2.21100   12.23   27.06   23.02     2.21400   12.27   27.17   23.05     2.21200   12.33   27.29   23.03 | 173.76600   62.58   10.875.57   7,576.19   -3,299.38   149.40900   37.40   5,588.43   6,514.23   925.80   10.92700   38.68   422.66   476.42   53.76   3.96   334.1020   \$50.54   \$16,886.66   43.6000   \$14,566.84   -\$2,319.82   Client Investment (Excluding Reinvestments)   \$10.875.57   \$3,691.27      192.25500 | ACCOUNT   ADJ PRICE   ADJ COST   CURRENT PRICE   MARKET VALUE   GAINLOSS   ANNUAL INCOME |

JUNE 1, 2023 - JUNE 30, 2023 ACCOUNT NUMBER: 2188-6115

### **Mutual Funds**

#### **Open End Mutual Funds continued**

|   |                 |                         |                          |                                     |                  |                         |                              | ESTIN         | MATED               |
|---|-----------------|-------------------------|--------------------------|-------------------------------------|------------------|-------------------------|------------------------------|---------------|---------------------|
| DESCRIPTION   | % OF<br>ACCOUNT | QUANTITY                | ADJ PRICE/<br>ORIG PRICE | ADJ COST/<br>ORIG COST              | CURRENT<br>PRICE | CURRENT<br>MARKET VALUE | UNREALIZED<br>GAIN/LOSS      | ANNUAL INCOME | ANNUAL<br>YIELD (%) |
| Reinvestments L   |                 | 139.01100               | 11.69<br>11.90           | 1,626.03<br>1,655.25                |                  | 1,447.10                | -178.93                      |               |                     |
| Reinvestments S   |                 | 46.19100                | 10.46                    | 483.32                              |                  | 480.85                  | -2.47                        |               |                     |
| Total   | 1.93            | 682.02700               | \$11.83<br>\$11.87       | \$8,069.56<br>\$8,098.78            | 10.4100          | \$7,099.90              | -\$969.66                    | \$432         | 6.08                |
|   |                 | tment (Excluding F      |                          |                                     |                  | \$5,96                  |                              |               |                     |
|   | Gain/Loss o     | n Client Investmer      | it (Including F          | Reinvestments)                      |                  | \$1,13                  | 9.69                         |               |                     |
| PIMCO FUNDS PIMCO INCOME FD CLASS A PONAX On Reinvestment                           |                 |                         |                          |                                     |                  |                         |                              |               |                     |
| Acquired 02/22/17 L nc<br>Acquired 03/01/17 L nc                                    |                 | 9,266.40700             | 12.16<br>12.20           | 112,679.51<br>102.47                |                  | 96,463.29<br>87.43      | -16,216.22<br>-15.04         |               |                     |
| Acquired 03/01/17 Linc Acquired 04/03/17 Linc                                       |                 | 8.39900<br>38.95800     | 12.24                    | 476.85                              |                  | 405.55                  | -15.0 <del>4</del><br>-71.30 |               |                     |
| Acquired 05/01/17 L nc  |                 | 39.01900                | 12.26                    | 478.76                              |                  | 406.19                  | -72.57                       |               |                     |
| Acquired 06/01/17 L nc  |                 | 38.96000                | 12.34                    | 480.77                              |                  | 405.57                  | -75.20                       |               |                     |
| Acquired 07/03/17 L nc  |                 | 39.09600                | 12.34                    | 482.83                              |                  | 406.99                  | -75.84                       |               |                     |
| Acquired 01/13/20 L   |                 | 4,966.88700             | 11.81                    | 58,668.78                           |                  | 51,705.31               | -6,963.47                    |               |                     |
| Reinvestments L   |                 | 2,910.79500             | 12.08<br>11.69<br>11.87  | 60,007.00<br>34,054.95<br>34,562.24 |                  | 30,301.36               | -3,753.59                    |               |                     |
| Reinvestments S   |                 | 1,183.61500             | 10.46                    | 12,382.88                           |                  | 12,321.44               | -61.44                       |               |                     |
| Total   | 52.32           | 18,492.13600            | \$11.89<br>\$11.99       | \$219,807.80<br>\$221,653.31        | 10.4100          | \$192,503.13            | -\$27,304.67                 | \$10,929      | 5.68                |
|   | Client Inves    | tment (Excluding R      | Reinvestments            | s)                                  |                  | \$174,70                | 8.19                         |               |                     |
|   | Gain/Loss o     | on Client Investmen     | it (Including F          | Reinvestments)                      |                  | \$17,79                 | 4.94                         |               |                     |
| PIMCO FDS PAC INVT<br>MGMT SER SHORT TERM FD<br>CLASS A<br>PSHAX<br>On Reinvestment |                 |                         |                          |                                     |                  |                         |                              |               |                     |
| Acquired 02/23/17 L nc<br>Acquired 03/01/17 L nc                                    |                 | 11,405.29500<br>2.22900 | 9.82<br>9.82             | 112,000.00<br>21.89                 |                  | 108,578.41<br>21.22     | -3,421.59<br>-0.67           |               |                     |
| Acquired 04/03/17 L nc  |                 | 13.88600                | 9.81                     | 136.36                              |                  | 132.19                  | -4.17                        |               |                     |
| Acquired 05/01/17 L nc<br>Acquired 06/01/17 L nc                                    |                 | 13.25200<br>14.06300    | 9.83<br>9.82             | 130.27<br>138.10                    |                  | 126.16<br>133.88        | -4.11<br>-4.22               |               |                     |



JUNE 1, 2023 - JUNE 30, 2023 ACCOUNT NUMBER: 2188-6115

#### **Mutual Funds**

#### **Open End Mutual Funds continued**

| •  |  |                                    |                          |                                |                             |                                |                           | ESTIN            | MATED               |
|--|--|------------------------------------|--------------------------|--------------------------------|-----------------------------|--------------------------------|---------------------------|------------------|---------------------|
| DESCRIPTION  | % OF<br>ACCOUNT  | QUANTITY                           | ADJ PRICE/<br>ORIG PRICE | ADJ COST/<br>ORIG COST         | CURRENT<br>PRICE            | CURRENT<br>MARKET VALUE        | UNREALIZED<br>GAIN/LOSS   | ANNUAL<br>INCOME | ANNUAL<br>YIELD (%) |
| Acquired 07/03/17 L nc<br>Reinvestments L<br>Reinvestments S                 |  | 15.57700<br>942.38000<br>531.75300 | 9.84<br>9.80<br>9.48     | 153.43<br>9,239.97<br>5,041.97 |                             | 148.29<br>8,971.45<br>5,062.30 | -5.14<br>-268.52<br>20.33 |                  |                     |
| Total  | 33.48  | 12,938.43500                       | \$9.81                   | \$126,861.99                   | 9.5200                      | \$123,173.90                   | -\$3,688.09               | \$3,312          | 2.69                |
|  | Client Investment (Excluding Reinvestments) Gain/Loss on Client Investment (Including Reinvestments) |                                    |                          |                                | \$112,580.05<br>\$10,593.85 |                                |                           |                  |                     |
| PIMCO FDS PAC INVT MGT<br>SER STOCKSPLUS ABSOLUTE<br>RETURN FD CL A<br>PTOAX |  |                                    |                          |                                |                             |                                |                           |                  |                     |
| Acquired 01/24/20 L  | 2.46   | 899.28100                          | 11.03<br>11.12           | 9,923.35<br>10,007.00          | 10.0800                     | 9,064.75                       | -858.60                   | 31               | 0.34                |
| Total Open End Mutual Funds  | 98.76  |                                    |                          | \$393,712.89<br>\$395,671.27   |                             | \$363,362.00                   | -\$30,350.89              | \$15,324         | 4.22                |
| Total Mutual Funds   | 98.76  |                                    |                          | \$393,712.89<br>\$395,671.27   |                             | \$363,362.00                   | -\$30,350.89              | \$15,324         | 4.22                |

nc Cost information for this tax lot is not covered by IRS reporting requirements. Unless indicated, cost for all other lots will be reported to the IRS.

## **Activity detail**

#### Income and distributions

| DATE  | ACCOUNT TYPE | TRANSACTION | QUANTITY | DESCRIPTION   | PRICE | AMOUNT |
|-------|--------------|-------------|----------|---|-------|--------|
| 06/01 | Cash         | DIVIDEND    |          | PIMCO FDS<br>INCOME FD INSTL CL<br>053123 678.43200<br>AS OF 5/31/23              |       | 37.24  |
| 06/01 | Cash         | DIVIDEND    |          | PIMCO FUNDS<br>PIMCO INCOME FD<br>CLASS A<br>053123 18,400.60600<br>AS OF 5/31/23 |       | 948.25 |

JUNE 1, 2023 - JUNE 30, 2023 ACCOUNT NUMBER: 2188-6115

## **Activity detail continued**

| Incom | ne and distributi | ons          |          |  |       |             |
|-------|-------------------|--------------|----------|--|-------|-------------|
| DATE  | ACCOUNT TYPE      | TRANSACTION  | QUANTITY | DESCRIPTION  | PRICE | AMOUNT      |
| 06/01 | Cash              | DIVIDEND     |          | PIMCO FDS PAC INVT<br>MGMT SER SHORT TERM FD<br>CLASS A<br>053123 12,892.78200<br>AS OF 5/31/23          |       | 433.70      |
| 06/09 | Cash              | DIVIDEND     |          | PIMCO FDS PAC INVT MGT<br>SER STOCKSPLUS ABSOLUTE<br>RETURN FD CL A<br>060823 899.28100<br>AS OF 6/08/23 |       | 6.58        |
| 06/30 | Cash              | INTEREST     |          | STANDARD BANK DEPOSIT<br>063023 4,567  |       | 2.81        |
|       |                   |              |          | Total Income and distributions:  |       | \$1,428.58  |
| Secur | rities purchased  |              |          |  |       |             |
| DATE  | ACCOUNT TYPE      | TRANSACTION  | QUANTITY | DESCRIPTION  | PRICE | AMOUNT      |
| 06/01 | Cash              | REINVEST DIV | 3.59500  | PIMCO FDS<br>INCOME FD INSTL CL<br>REINVEST AT 10.360  |       | -37.24      |
| 06/01 | Cash              | REINVEST DIV | 91.53000 | PIMCO FUNDS PIMCO INCOME FD CLASS A REINVEST AT 10.360   |       | -948.25     |
| 06/01 | Cash              | REINVEST DIV | 45.65300 | PIMCO FDS PAC INVT<br>MGMT SER SHORT TERM FD<br>CLASS A<br>REINVEST AT 9.500                             |       | -433.70     |
|       |                   |              |          | Total Securities purchased:  |       | -\$1,419.19 |



JUNE 1, 2023 - JUNE 30, 2023 ACCOUNT NUMBER: 2188-6115

## Cash sweep activity

Our Cash Sweep program allows you to earn a return on the idle cash balances in your account by automatically investing such balances into one of our cash sweep options. These 'sweep transactions' may represent a net amount for the day and occur on settlement date. The following section displays transfers into and out of your sweep option. Transactions displayed here are Transfer To, Transfer From and Reinvested Dividends and Interest. These transaction amounts are not included in your cash flow summary.

| DATE  | TRANSACTION | DESCRIPTION           | AMOUNT   | DATE  | TRANSACTION  | DESCRIPTION           | AMOUNT   |
|-------|-------------|-----------------------|----------|-------|--------------|-----------------------|----------|
| 06/01 |             | BEGINNING BALANCE     | 4,560.44 | 06/30 | REINVEST INT | STANDARD BANK DEPOSIT | 2.81     |
| 06/12 | TRANSFER TO | STANDARD BANK DEPOSIT | 6.58     | 06/30 |              | ENDING BALANCE        | 4,569.83 |

## **Bank Deposits Through Teller**

June 1 - June 30

Wells Fargo Bank, N.A. (Member FDIC)

**Account number 7149855285** 

Questions? Call us at 1-800-266-6263

Deposits made in a bank branch on the last business day of the month will typically appear on your next statement.

| DATE  | TRANSACTION | DESCRIPTION       | AMOUNT | BANK BALANCE |
|-------|-------------|-------------------|--------|--------------|
| 06/01 |             | BEGINNING BALANCE |        | \$0.00       |
| 06/30 |             | ENDING BALANCE    |        | \$0.00       |
|       |             |                   |        |              |

