

SNAPSHOT

Page 1 of 9

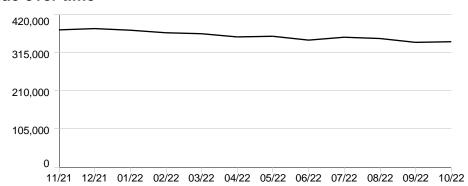
THE OPRA FOUNDATION

OCTOBER 1, 2022 - OCTOBER 31, 2022 ACCOUNT NUMBER: 2188-6115

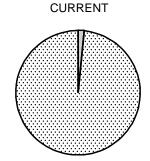
Progress summary

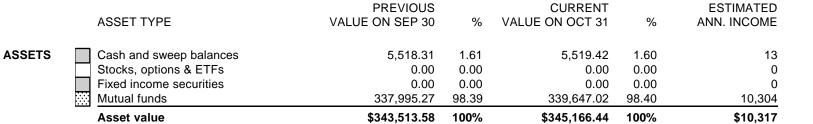
Closing value	\$345,166.44	\$345,166.44
Change in value	1,652.86	-36,378.03
Securities withdrawn	0.00	0.00
Cash withdrawn	0.00	-50.00
Securities deposited	0.00	0.00
Cash deposited	0.00	0.00
Opening value	\$343,513.58	\$381,594.47
	THIS PERIOD	THIS YEAR

Value over time



Portfolio summary





SNAPSHOT

-38,332.65

-\$39,419.78

THE OPRA FOUNDATION

OCTOBER 1, 2022 - OCTOBER 31, 2022 ACCOUNT NUMBER: 2188-6115

0.00

\$0.00

Cash flow summary			THIS PERIOD	THIS YEAR
•	Opening value of cash and sweep balances		\$5,518.31	
	Income and distributions		1,130.93	8,218.24
	Net additions to cash		\$1,130.93	\$8,218.24
	Withdrawals by check		0.00	-50.00
	Securities purchased		-1,129.82	-8,089.89
	Net subtractions from cash		-\$1,129.82	-\$8,139.89
	Closing value of cash and sweep balances		\$5,519.42	
Income summary *			THIS PERIOD	THIS YEAR
TAXA	BLE Money market/sweep funds		1.11	3.83
	Ordinary dividends and ST capital gains		1,129.82	7,538.01
	Total taxable income		\$1,130.93	\$7,541.84
	Total federally tax-exempt income		\$0.00	\$0.00
	Total income		\$1,130.93	\$7,541.84
	* Certain distributions made in the current year are reported as Summary totals.	s prior year income according to I	RS regulations. This may cause a difference be	etween Cash Flow and Income
Gain/loss summary		UNREALIZED	THIS PERIOD REALIZED	THIS YEAR REALIZED
-	Short term (S)	-1,087.13	0.00	0.00

Long term (L)

Total

0.00

\$0.00



OCTOBER 1, 2022 - OCTOBER 31, 2022 ACCOUNT NUMBER: 2188-6115

Your Financial Advisor

THE PATTERSON MATOLA ALEXANDER 6515 LONGSHORE LOOP

PRIVATE WEALTH MANAGEMENT GROUP STE 200

Phone: 844-406-5242 / 800-446-4260 DUBLIN, OH 43017

Account profile

Full account name: THE OPRA FOUNDATION Account type: Brokerage Cash Services

Brokerage account number: 2188-6115
Brokerage Cash Services number: 7149855285
Tax status: Non-Profit

Investment objective/Risk tolerance:* MODERATE INCOME Time horizon:* MODERATE (5-10 YEARS)

Liquidity needs:* MODERATE
Cost Basis Election: First in, First out

Sweep option: STANDARD BANK DEPOSIT

Available funds

Your total available funds	\$5,519.42
Available for loan	0.00
Money market and sweep funds	5,519.42
Cash	0.00

Client service information

Client service: 800-266-6263

Website: www.wellsfargoadvisors.com

For your consideration

Go paperless. Accessing your account documents online is easy, secure, and costs nothing. Sign on at wellsfargoadvisors.com, go to Portfolio and select Statements & Docs, and then click on the Delivery Preferences link. Choose Paperless - All Docs or view your Delivery Settings details to select specific account documents for paperless delivery. If you do not have a Username and Password, visit wellsfargoadvisors.com/signup or call 1-877-879-2495 for enrollment assistance.

Document delivery status

rapei	Electronic
X	
X	
Χ	
X	
X	
	X X X X X

^{*}For more information, please visit us at: www.wellsfargoadvisors.com/disclosures

OCTOBER 1, 2022 - OCTOBER 31, 2022 ACCOUNT NUMBER: 2188-6115

Portfolio detail

Cash and Sweep Balances

Sweep Balances - You have the right, in the course of normal business operations, to withdraw balances in the Bank Deposit Sweep Program(s) or redeem shares of the money market mutual fund used in the sweep, subject to any open commitments in any of your accounts and have the proceeds returned to your accounts or remitted to you. The money market mutual funds in the sweep reserve the right to require one or more day's prior notice before permitting withdrawals.

Standard Bank Deposit Sweep - Consists of monies generally first held at Wells Fargo Bank, N.A. and (if amounts exceed \$250,000) at one or more Wells Fargo affiliated banks. Expanded Bank Deposit Sweep - Consists of monies held at Wells Fargo Bank, N.A. unless indicated otherwise on our public website and (if amounts exceed \$250,000) at one or more Wells Fargo affiliated or nonaffiliated banks.

Brokered Liquid Deposit - Consists of monies held at one or more nonaffiliated and Wells Fargo affiliated banks.

Assets in the Bank Deposit Sweep Program and Brokered Liquid Deposit are not covered by SIPC, but are instead eligible for FDIC insurance of up to \$250,000 per depositor, per institution, in accordance with FDIC rules. For additional information, please contact Your Financial Advisor.

DESCRIPTION	% OF ACCOUNT	ANNUAL PERCENTAGE YIELD EARNED*	CURRENT MARKET VALUE	ESTIMATED ANNUAL INCOME	
STANDARD BANK DEPOSIT	1.60	0.237	5,519.42	13.00	
Interest Period 10/01/22 - 10/31/22					
Total Cash and Sweep Balances	1.60		\$5,519.42	\$13.00	

^{*} APYE measures the total amount of the interest paid on an account based on the interest rate and the frequency of the compounding during the interest period. The annual percentage yield earned is expressed as an annualized rate, based on a 365 day year.

Bank Deposit Allocation

Monies on deposit at each bank are eligible for FDIC insurance of up to \$250,000 per depositor, per bank in accordance with FDIC rules. In those instances where deposit balances exceed the maximum FDIC insurance limits, those deposits will be uninsured. Deposits at each bank are not held in your securities brokerage account and therefore not covered by SIPC. Settlement timing differences will cause balances displayed in this section to vary from those indicated in the Portfolio detail section due to activity that occurs after 2pm ET on the last business day of the month. For additional information, please contact Your Financial Advisor.

Total Bank Deposits		\$5,519.42	
WELLS FARGO BANK, N.A.	3511	5,519.42	10/31
DESCRIPTION	FDIC CERT NUMBER	CURRENT VALUE	AS OF VALUE DATE



OCTOBER 1, 2022 - OCTOBER 31, 2022 ACCOUNT NUMBER: 2188-6115

Mutual Funds

If a portion of your fund position was converted, the 'Client Investment' value may include reinvestments from previously held positions.

Open End Mutual Funds

Open End Mutual Fund shares are priced at net asset value. Estimated Annual Income and Yield refer to Dividends and Interest Income only, and typically do not reflect Total return.

								ESTIN	MATED
DESCRIPTION	% OF ACCOUNT	QUANTITY	ADJ PRICE/ ORIG PRICE	ADJ COST/ ORIG COST	CURRENT PRICE	CURRENT MARKET VALUE	UNREALIZED GAIN/LOSS	ANNUAL INCOME	ANNUAL YIELD (%)
HARBOR FD INTL FD INSTL CL HAINX On Reinvestment									
Acquired 01/26/17 L nc Reinvestments L Reinvestments S		173.76600 142.36100 7.04800	62.58 37.00 45.46	10,875.57 5,268.01 320.42		6,262.52 5,130.69 254.01	-4,613.05 -137.32 -66.41		
Total	3.37	323.17500	\$50.94	\$16,464.00	36.0400	\$11,647.22	-\$4,816.78	\$328	2.81
		ment (Excluding F n Client Investmer		•		\$10,875 \$77			
AMERICAN FUNDS NEW WORLD FUND CL F2 NFFFX On Reinvestment Acquired 01/26/17 L nc Reinvestments L		192.25500 18.23600	49.31 65.67	9,480.81 1,197.57		12,004.40 1,138.65	2,523.59 -58.92		
Reinvestments S		15.58200	83.72	1,304.56		972.94	-331.62		
Total	4.09	226.07300	\$53.00	\$11,982.94	62.4400	\$14,115.99	\$2,133.05	\$145	1.02
		ment (Excluding F		•		\$9,480			
	Gain/Loss or	Client Investmer	nt (Including R	einvestments)		\$4,635	5.18		
PIMCO FDS INCOME FD INSTL CL PIMIX									
On Reinvestment Acquired 01/26/17 L nc Acquired 02/01/17 L nc Acquired 03/01/17 L nc Acquired 04/03/17 L nc Acquired 05/01/17 L nc Acquired 06/01/17 L nc Acquired 07/03/17 L nc		485.14300 0.61400 2.20700 2.21100 2.21400 2.21200 2.22400	11.98 12.11 12.19 12.23 12.27 12.33 12.35	5,816.86 7.44 26.92 27.06 27.17 27.29 27.47		4,967.86 6.29 22.60 22.64 22.67 22.65 22.77	-849.00 -1.15 -4.32 -4.42 -4.50 -4.64 -4.70		

OCTOBER 1, 2022 - OCTOBER 31, 2022 ACCOUNT NUMBER: 2188-6115

Mutual Funds

Open End Mutual Funds continued

								ESTIM	MATED
DESCRIPTION	% OF ACCOUNT	QUANTITY	ADJ PRICE/ ORIG PRICE	ADJ COST/ ORIG COST	CURRENT PRICE	CURRENT MARKET VALUE	UNREALIZED GAIN/LOSS	ANNUAL INCOME	ANNUAL YIELD (%)
Reinvestments L		121.64500	11.72 11.96	1,425.97 1,455.19		1,245.64	-180.33		
Reinvestments S		29.00900	11.15	323.53		297.06	-26.47		
Total	1.92	647.47900	\$11.91 \$11.95	\$7,709.71 \$7,738.93	10.2400	\$6,630.18	-\$1,079.53	\$332	5.01
		tment (Excluding F				\$5,96			
	Gain/Loss o	on Client Investmer	nt (Including F	Reinvestments)		\$66	9.97		
PIMCO FUNDS PIMCO INCOME FD CLASS A PONAX On Reinvestment		0.266.40700	12.16	112 670 51		04 999 04	17 701 50		
Acquired 02/22/17 L nc Acquired 03/01/17 L nc		9,266.40700 8.39900	12.16 12.20	112,679.51 102.47		94,888.01 86.01	-17,791.50 -16.46		
Acquired 04/03/17 L nc		38.95800	12.24	476.85		398.93	-77.92		
Acquired 05/01/17 L nc		39.01900	12.26	478.76		399.55	-79.21		
Acquired 06/01/17 L nc		38.96000	12.34	480.77		398.95	-81.82		
Acquired 07/03/17 L nc Acquired 01/13/20 L		39.09600 4,966.88700	12.34 11.81 12.08	482.83 58,668.78		400.34 50,860.93	-82.49 -7,807.85		
Reinvestments L		2,482.92100	12.06 11.73 11.93	60,007.00 29,126.32 29,633.61		25,425.11	-3,701.21		
Reinvestments S		721.18800	11.14	8,038.78		7,384.96	-653.82		
Total	52.22	17,601.83500	\$11.96 \$12.07	\$210,535.07 \$212,380.58	10.2400	\$180,242.79	-\$30,292.28	\$8,236	4.57
	Client Inves	tment (Excluding R	Reinvestments	s)		\$174,70	8.19		
	Gain/Loss of	on Client Investmen	nt (Including F	Reinvestments)		\$5,53	4.60		
PIMCO FDS PAC INVT MGMT SER SHORT TERM FD CLASS A PSHAX On Reinvestment									
Acquired 02/23/17 L nc Acquired 03/01/17 L nc Acquired 04/03/17 L nc Acquired 05/01/17 L nc		11,405.29500 2.22900 13.88600 13.25200	9.82 9.82 9.81 9.83	112,000.00 21.89 136.36 130.27		108,806.51 21.26 132.47 126.42	-3,193.49 -0.63 -3.89 -3.85		
Acquired 06/01/17 L nc		14.06300	9.82	138.10		134.16	-3.94		



OCTOBER 1, 2022 - OCTOBER 31, 2022 ACCOUNT NUMBER: 2188-6115

Mutual Funds

Open End Mutual Funds continued

•								ESTIN	MATED
DESCRIPTION	% OF ACCOUNT	QUANTITY	ADJ PRICE/ ORIG PRICE	ADJ COST/ ORIG COST	CURRENT PRICE	CURRENT MARKET VALUE	UNREALIZED GAIN/LOSS	ANNUAL INCOME	ANNUAL YIELD (%)
Acquired 07/03/17 L nc Reinvestments L Reinvestments S		15.57700 897.70300 110.66400	9.84 9.81 9.61	153.43 8,807.13 1,064.55		148.60 8,564.10 1,055.74	-4.83 -243.03 -8.81		
Total	34.47	12,472.66900	\$9.82	\$122,451.73	9.5400	\$118,989.26	-\$3,462.47	\$1,069	0.90
		tment (Excluding F on Client Investmer				\$112,58 \$6,40			
PIMCO FDS PAC INVT MGT SER STOCKSPLUS ABSOLUTE RETURN FD CL A PTOAX									
Acquired 01/24/20 L	2.32	899.28100	11.03 11.12	9,923.35 10,007.00	8.9200	8,021.58	-1,901.77	194	2.42
Total Open End Mutual Funds	98.40			\$379,066.80 \$381,025.18		\$339,647.02	-\$39,419.78	\$10,304	3.03
Total Mutual Funds	98.40			\$379,066.80 \$381,025.18		\$339,647.02	-\$39,419.78	\$10,304	3.03

nc Cost information for this tax lot is not covered by IRS reporting requirements. Unless indicated, cost for all other lots will be reported to the IRS.

Activity detail

Income and distributions

DATE	ACCOUNT TYPE	TRANSACTION	QUANTITY	DESCRIPTION	PRICE	AMOUNT
10/03	Cash	DIVIDEND		PIMCO FDS INCOME FD INSTL CL 093022 644.02500 AS OF 9/30/22		35.47
10/03	Cash	DIVIDEND		PIMCO FUNDS PIMCO INCOME FD CLASS A 093022 17,514.15900 AS OF 9/30/22		900.43

OCTOBER 1, 2022 - OCTOBER 31, 2022 ACCOUNT NUMBER: 2188-6115

Activity detail continued

Income and distributions

DATE	ACCOUNT TYPE	TRANSACTION	QUANTITY	DESCRIPTION	PRICE	AMOUNT
10/03	Cash	DIVIDEND		PIMCO FDS PAC INVT MGMT SER SHORT TERM FD CLASS A 093022 12,452.42700 AS OF 9/30/22		193.92
10/31	Cash	INTEREST		STANDARD BANK DEPOSIT 103122 5,518		1.11
				Total Income and distributions:		\$1,130.93
Secur	ities purchased					
DATE	ACCOUNT TYPE	TRANSACTION	QUANTITY	DESCRIPTION	PRICE	AMOUNT
10/03	Cash	REINVEST DIV	3.45400	PIMCO FDS INCOME FD INSTL CL REINVEST AT 10.270		-35.47
10/03	Cash	REINVEST DIV	87.67600	PIMCO FUNDS PIMCO INCOME FD CLASS A REINVEST AT 10.270		-900.43
10/03	Cash	REINVEST DIV	20.24200	PIMCO FDS PAC INVT MGMT SER SHORT TERM FD CLASS A REINVEST AT 9.580		-193.92
				Total Securities purchased:		-\$1,129.82

Cash sweep activity

Our Cash Sweep program allows you to earn a return on the idle cash balances in your account by automatically investing such balances into one of our cash sweep options. These 'sweep transactions' may represent a net amount for the day and occur on settlement date. The following section displays transfers into and out of your sweep option. Transactions displayed here are Transfer To, Transfer From and Reinvested Dividends and Interest. These transaction amounts are not included in your cash flow summary.

DATE	TRANSACTION	DESCRIPTION	AMOUNT	DATE	TRANSACTION	DESCRIPTION	AMOUNT
10/01		BEGINNING BALANCE	5,518.31	10/31		ENDING BALANCE	5,519.42
10/31	RFINVEST INT	STANDARD BANK DEPOSIT	1 11				



OCTOBER 1, 2022 - OCTOBER 31, 2022 ACCOUNT NUMBER: 2188-6115

Bank Deposits Through Teller

October 1 - October 31

Wells Fargo Bank, N.A. (Member FDIC)

Account number 7149855285

Questions? Call us at 1-800-266-6263

Deposits made in a bank branch on the last business day of the month will typically appear on your next statement.

DATE	TRANSACTION	DESCRIPTION	AMOUNT	BANK BALANCE
10/01		BEGINNING BALANCE		\$0.00
10/31		ENDING BALANCE		\$0.00

