



SNAPSHOT

THE OHIO PROVIDER RESOURCE ASSOCIATION

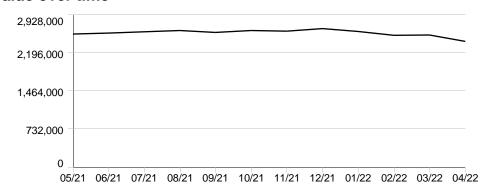
APRIL 1, 2022 - APRIL 30, 2022 ACCOUNT NUMBER: 4809-6407

Progress summary

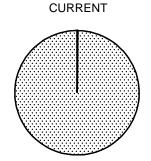
	THIS PERIOD	THIS YEAR
Opening value	\$2,538,251.51	\$2,661,694.60
Cash deposited	0.00	0.00
Securities deposited	0.00	0.00
Cash withdrawn	0.00	0.00
Securities withdrawn	0.00	0.00
Change in value	-123,181.80	-246,624.89

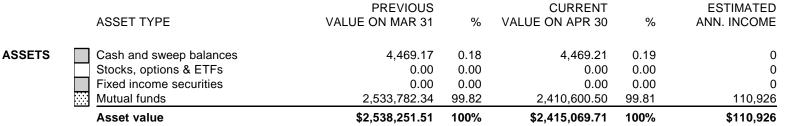
Closing value \$2,415,069.71 \$2,415,069.71

Value over time



Portfolio summary





SNAPSHOT

THE OHIO PROVIDER RESOURCE ASSOCIATION

APRIL 1, 2022 - APRIL 30, 2022 ACCOUNT NUMBER: 4809-6407

Cash flow	summary
-----------	---------

	THIS PERIOD	THIS YEAR
Opening value of cash and sweep balances	\$4,469.17	
Income and distributions	4,910.09	26,603.12
Securities sold and redeemed	0.00	756,184.98
Net additions to cash	\$4,910.09	\$782,788.10
Securities purchased	-4,910.05	-782,768.50
Net subtractions from cash	-\$4,910.05	-\$782,768.50
Closing value of cash and sweep balances	\$4,469.21	

Income summary *

	THIS PERIOD	THIS YEAR
TAXABLE Money market/sweep funds	0.04	0.15
Ordinary dividends and ST capital gains	4,910.05	21,226.79
Total taxable income	\$4,910.09	\$21,226.94
Total federally tax-exempt income	\$0.00	\$0.00
Total income	\$4,910.09	\$21,226.94

^{*} Certain distributions made in the current year are reported as prior year income according to IRS regulations. This may cause a difference between Cash Flow and Income Summary totals.

Gain/loss summary

Total	\$50,904.83	\$0.00	-\$41,650.24
Long term (L)	110,498.54	0.00	-41,645.74
Short term (S)	-59,593.71	0.00	-4.50
	UNREALIZED	THIS PERIOD REALIZED	THIS YEAR REALIZED



SNAPSHOT

Page 3 of 10

THE OHIO PROVIDER RESOURCE ASSOCIATION

APRIL 1, 2022 - APRIL 30, 2022 ACCOUNT NUMBER: 4809-6407

Your Financial Advisor

THE PATTERSON MATOLA ALEXANDER 6515 LONGSHORE LOOP PRIVATE WEALTH MANAGEMENT GROUP STE 200

Phone: 844-406-5242 / 800-446-4260 DUBLIN, OH 43017

Account profile

Full account name: THE OHIO PROVIDER RESOURCE

ASSOCIATION

Account type: Brokerage Cash Services

Brokerage account number: 4809-6407
Brokerage Cash Services number: 1066761436
Tax status: Non-Profit

Investment objective/Risk tolerance:* MODERATE INCOME
Time horizon:* MODERATE (5-10 YEARS)

Liquidity needs:* MODERATE
Cost Basis Election: First in, First out

Sweep option: STANDARD BANK DEPOSIT

*For more information, please visit us at: www.wellsfargoadvisors.com/disclosures

Available funds

Your total available funds	\$4,469.21
Available for loan	0.00
Money market and sweep funds	4,469.21
Cash	0.00

Client service information

Client service: 800-266-6263

Website: www.wellsfargoadvisors.com

For your consideration

Go paperless. Accessing your account documents online is easy, secure, and costs nothing. Sign on at wellsfargoadvisors.com, go to Portfolio and select Statements & Docs, and then click on the Delivery Preferences link. Choose Paperless - All Docs or view your Delivery Settings details to select specific account documents for paperless delivery. If you do not have a Username and Password, visit wellsfargoadvisors.com/signup or call 1-877-879-2495 for enrollment assistance.

Document delivery status

	Paper	Electronic
Statements:	X	
Trade confirmations:	Χ	
Tax documents:	Χ	
Shareholder communications:	X	
Other documents:	X	

APRIL 1, 2022 - APRIL 30, 2022 ACCOUNT NUMBER: 4809-6407

Additional information

Gross proceeds THIS PERIOD THIS YEAR 0.00 756,184.98

Portfolio detail

Cash and Sweep Balances

Sweep Balances - You have the right, in the course of normal business operations, to withdraw balances in the Bank Deposit Sweep Program(s) or redeem shares of the money market mutual fund used in the sweep, subject to any open commitments in any of your accounts and have the proceeds returned to your accounts or remitted to you. The money market mutual funds in the sweep reserve the right to require one or more day's prior notice before permitting withdrawals.

Standard Bank Deposit Sweep - Consists of monies generally first held at Wells Fargo Bank, N.A. and (if amounts exceed \$250,000) at one or more Wells Fargo affiliated banks. Expanded Bank Deposit Sweep - Consists of monies held at Wells Fargo Bank, N.A. unless indicated otherwise on our public website and (if amounts exceed \$250,000) at one or more Wells Fargo affiliated or nonaffiliated banks.

Brokered Liquid Deposit - Consists of monies held at one or more nonaffiliated and Wells Fargo affiliated banks.

Assets in the Bank Deposit Sweep Program and Brokered Liquid Deposit are not covered by SIPC, but are instead eligible for FDIC insurance of up to \$250,000 per depositor, per institution, in accordance with FDIC rules. For additional information, please contact Your Financial Advisor.

DESCRIPTION	% OF ACCOUNT	ANNUAL PERCENTAGE YIELD EARNED*	CURRENT MARKET VALUE	ESTIMATED ANNUAL INCOME	
STANDARD BANK DEPOSIT	0.19	0.011	4,469.21	0.00	
Interest Period 04/01/22 - 04/30/22					
Total Cash and Sweep Balances	0.19		\$4,469.21	\$0.00	

^{*} APYE measures the total amount of the interest paid on an account based on the interest rate and the frequency of the compounding during the interest period. The annual percentage yield earned is expressed as an annualized rate, based on a 365 day year.

Bank Deposit Allocation

Monies on deposit at each bank are eligible for FDIC insurance of up to \$250,000 per depositor, per bank in accordance with FDIC rules. In those instances where deposit balances exceed the maximum FDIC insurance limits, those deposits will be uninsured. Deposits at each bank are not held in your securities brokerage account and therefore not covered by SIPC. Settlement timing differences will cause balances displayed in this section to vary from those indicated in the Portfolio detail section due to activity that occurs after 2pm ET on the last business day of the month. For additional information, please contact Your Financial Advisor.

Total Bank Deposits	\$4,469,21		
WELLS FARGO BANK, N.A.	4,469.21	04/29	
DESCRIPTION	CURRENT VALUE		





APRIL 1, 2022 - APRIL 30, 2022 ACCOUNT NUMBER: 4809-6407

Mutual Funds

If a portion of your fund position was converted, the 'Client Investment' value may include reinvestments from previously held positions.

Open End Mutual Funds

Open End Mutual Fund shares are priced at net asset value. Estimated Annual Income and Yield refer to Dividends and Interest Income only, and typically do not reflect Total return.

								ESTI	MATED
DESCRIPTION	% OF ACCOUNT	QUANTITY	ADJ PRICE/ ORIG PRICE	ADJ COST/ ORIG COST	CURRENT PRICE	CURRENT MARKET VALUE	UNREALIZED GAIN/LOSS	ANNUAL INCOME	ANNUAL YIELD (%)
PIMCO MORTGAGE OPPORTUNITIES & BOND FUND A PMZAX On Reinvestment Acquired 03/01/22 S Reinvestments S		56,127.22200 156.99600	10.69 10.50	600,000.00 1,648.46		575,865.29 1.610.78	-24,134.71 -37.68		
Total	23.91	56,284.21800	\$10.69	\$601,648.46	10.2600	\$577,476.07	-\$24,172.39	\$19,767	3.42
Client Investment (Exc Gain/Loss on Client In						\$600,00 -\$22,52			
PIMCO FDS INCOME FD INSTL CL PIMIX On Reinvestment Acquired 12/23/14 L nc Acquired 02/01/17 L nc Acquired 03/01/17 L nc Acquired 05/01/17 L nc Acquired 05/01/17 L nc Acquired 06/01/17 L nc Acquired 07/03/17 L nc Reinvestments L Reinvestments S		7,681.07300 14.39400 59.26200 59.34100 59.46500 59.39100 59.61700 1,985.33400 410.37500	12.46 12.10 12.20 12.23 12.27 12.33 12.35 11.72 11.98 11.88	95,706.16 174.31 723.00 726.33 729.64 732.88 736.27 23,274.86 23,803.64 4,878.18		84,338.18 158.05 650.70 651.56 652.93 652.11 654.59 21,798.97 4,505.91	-11,367.98 -16.26 -72.30 -74.77 -76.71 -80.77 -81.68 -1,475.89 -372.27		
Total	4.72	10,388.25200	\$12.29 \$12.34	\$127,681.63 \$128,210.41	10.9800	\$114,063.00	-\$13,618.63	\$4,986	4.37
		tment (Excluding F on Client Investmer	Reinvestments	5)		\$99,52 \$14,53			

APRIL 1, 2022 - APRIL 30, 2022 ACCOUNT NUMBER: 4809-6407

Mutual Funds

Open End Mutual Funds continued

								ESTIN	MATED
DESCRIPTION	% OF ACCOUNT	QUANTITY	ADJ PRICE/ ORIG PRICE	ADJ COST/ ORIG COST	CURRENT PRICE	CURRENT MARKET VALUE	UNREALIZED GAIN/LOSS	ANNUAL INCOME	ANNUAL YIELD (%)
PIMCO FUNDS PIMCO INCOME FD CLASS A PONAX									
On Reinvestment Acquired 07/31/17 L		12,404.34700	12.10 12.37	150,102.76 153,444.84		136,199.73	-13,903.03		
Acquired 02/19/19 L		12,562.81400	11.67 11.94	146,622.26 150,007.00		137,939.70	-8,682.56		
Acquired 03/25/19 L		8,333.33300	11.73 12.00	97,761.83 100,007.00		91,500.00	-6,261.83		
Acquired 05/01/19 L		8,298.75500	11.78 12.05	97,771.12 100,007.00		91,120.33	-6,650.79		
Acquired 01/24/20 L		5,128.20500	11.82 12.09	60,625.36 62,007.00		56,307.69	-4,317.67		
Reinvestments L		19,172.12700	11.69 11.93	224,250.99 228,789.46		210,509.94	-13,741.05		
Reinvestments S		4,470.06900	11.91	53,255.75		49,081.36	-4,174.39		
Total	31.99	70,369.65000	\$11.80 \$12.04	\$830,390.07 \$847,518.05	10.9800	\$772,658.75	-\$57,731.32	\$30,400	3.93
	Client Investment (Excluding Reinvestments) Gain/Loss on Client Investment (Including Reinvestments)			\$565,472.84 \$207,185.91					
PIMCO FDS PAC INVT MGMT SER TOTAL RETURN FD CL A PTTAX On Reinvestment Acquired 03/16/20 L Reinvestments L Reinvestments S		14,447.13700 828.92800 312.88900	10.47 10.61 10.22	151,261.52 8,798.52 3,197.82		132,624.71 7,609.56 2,872.32	-18,636.81 -1,188.96 -325.50		
Total	5.93	15,588.95400	\$10.47	\$163,257.86	9.1800	\$143,106.59	-\$20,151.27	\$2,853	1.99
		tment (Excluding F n Client Investmer		,		\$151,26 -\$8,15			





APRIL 1, 2022 - APRIL 30, 2022 ACCOUNT NUMBER: 4809-6407

Mutual Funds

Open End Mutual Funds continued

•								ESTIN	MATED
DESCRIPTION	% OF ACCOUNT	QUANTITY	ADJ PRICE/ ORIG PRICE	ADJ COST/ ORIG COST	CURRENT PRICE	CURRENT MARKET VALUE	UNREALIZED GAIN/LOSS	ANNUAL INCOME	ANNUAL YIELD (%)
PIMCO FDS PAC INVT MGMT SER STOCKPLUS FD CLASS A PSPAX On Reinvestment Acquired 03/16/20 L Reinvestments L Reinvestments S		6,233.93600 348.51200 970.34700	6.71 10.03 11.47	41,829.71 3,496.40 11,133.97		61,092.57 3,415.42 9,509.40	19,262.86 -80.98 -1,624.57		
Total	3.06	7,552.79500	\$7.48	\$56,460.08	9.8000	\$74,017.39	\$17,557.31	\$2,764	3.73
	Client Investment (Excluding Reinvestments) Gain/Loss on Client Investment (Including Reinvestments)					\$41,829 \$32,18			
PIMCO FDS PAC INVT MGT SER STOCKSPLUS ABSOLUTE RETURN FD CL A PTOAX On Reinvestment									
Acquired 12/21/18 L		18,454.44100	8.57 8.67	158,290.56 160.007.00		180,484.43	22,193.87		
Acquired 01/24/22 S Acquired 01/24/22 S Reinvestments L		9,319.66400 5,236.25200 3,259.78600	10.73 10.73 10.60 10.65	100,000.00 56,184.98 34,572.02 34,736.85		91,146.31 51,210.54 31,880.72	-8,853.69 -4,974.44 -2,691.30		
Reinvestments S		7,254.02800	11.82	85,759.13		70,944.39	-14,814.74		
Total	17.63	43,524.17100	\$9.99 \$10.03	\$434,806.69 \$436,687.96	9.7800	\$425,666.39	-\$9,140.30	\$45,744	10.75
	Client Investment (Excluding Reinvestments) Gain/Loss on Client Investment (Including Reinvestments)					\$316,19 \$109,47			
VANGUARD INDEX VANGUARD 500 INDEX FD ADMIRAL SHS VFIAX On Reinvestment Acquired 04/28/14 L nc Acquired 03/22/17 L nc Acquired 06/23/17 L nc Reinvestments L Reinvestments S		724.42800 3.36600 3.29400 53.64900 10.72600	172.54 216.29 224.70 272.27 407.94	125,000.00 728.05 740.17 14,607.03 4,375.63		276,499.67 1,284.73 1,257.25 20,476.75 4,093.91	151,499.67 556.68 517.08 5,869.72 -281.72		

APRIL 1, 2022 - APRIL 30, 2022 ACCOUNT NUMBER: 4809-6407

Mutual Funds

Open End Mutual Funds continued

								ESTIN	MATED
DESCRIPTION	% OF ACCOUNT	QUANTITY	ADJ PRICE/ ORIG PRICE	ADJ COST/ ORIG COST	CURRENT PRICE	CURRENT MARKET VALUE	UNREALIZED GAIN/LOSS	ANNUAL INCOME	ANNUAL YIELD (%)
Total	12.57	795.46300	\$182.85	\$145,450.88	381.6800	\$303,612.31	\$158,161.43	\$4,412	1.45
	Client Investment (Excluding Reinvestments) Gain/Loss on Client Investment (Including Reinvestments)			,	\$126,468.22 \$177,144.09				
Total Open End Mutual Funds	99.81			\$2,359,695.67 \$2,379,233.70		\$2,410,600.50	\$50,904.83	\$110,926	4.60
Total Mutual Funds	99.81			\$2,359,695.67 \$2,379,233.70		\$2,410,600.50	\$50,904.83	\$110,926	4.60

nc Cost information for this tax lot is not covered by IRS reporting requirements. Unless indicated, cost for all other lots will be reported to the IRS.

Activity detail

Income and distributions

DATE	ACCOUNT TYPE	TRANSACTION	QUANTITY	DESCRIPTION	PRICE	AMOUNT
04/01	Cash	DIVIDEND		PIMCO MORTGAGE OPPORTUNITIES & BOND FUND A 033122 56,127.22200 AS OF 3/31/22		1,648.46
04/01	Cash	DIVIDEND		PIMCO FDS INCOME FD INSTL CL 033122 10,351.66900 AS OF 3/31/22		414.12
04/01	Cash	DIVIDEND		PIMCO FUNDS PIMCO INCOME FD CLASS A 033122 70,140.30600 AS OF 3/31/22		2,596.17
04/01	Cash	DIVIDEND		PIMCO FDS PAC INVT MGMT SER TOTAL RETURN FD CL A 033122 15,562.72200 AS OF 3/31/22		251.30





APRIL 1, 2022 - APRIL 30, 2022 ACCOUNT NUMBER: 4809-6407

Activity detail continued

In	com	anc	l di	etrib	vitic	ne
111	COIII	e anc	. (11:	511 II		2115

DATE	ACCOUNT TYPE	TRANSACTION	QUANTITY	DESCRIPTION	PRICE	AMOUNT
04/29	Cash	INTEREST		STANDARD BANK DEPOSIT 042922 4,469		0.04
				Total Income and distributions:		\$4,910.09
Secur	ities purchased					
DATE	ACCOUNT TYPE	TRANSACTION	QUANTITY	DESCRIPTION	PRICE	AMOUNT
04/01	Cash	REINVEST DIV	156.99600	PIMCO MORTGAGE OPPORTUNITIES & BOND FUND A REINVEST AT 10.500		-1,648.46
04/01	Cash	REINVEST DIV	36.58300	PIMCO FDS INCOME FD INSTL CL REINVEST AT 11.320		-414.12
04/01	Cash	REINVEST DIV	229.34400	PIMCO FUNDS PIMCO INCOME FD CLASS A REINVEST AT 11.320		-2,596.17
04/01	Cash	REINVEST DIV	26.23200	PIMCO FDS PAC INVT MGMT SER TOTAL RETURN FD CL A REINVEST AT 9.580		-251.30
				Total Securities purchased:		-\$4.910.05

Cash sweep activity

Our Cash Sweep program allows you to earn a return on the idle cash balances in your account by automatically investing such balances into one of our cash sweep options. These 'sweep transactions' may represent a net amount for the day and occur on settlement date. The following section displays transfers into and out of your sweep option. Transactions displayed here are Transfer To, Transfer From and Reinvested Dividends and Interest. These transaction amounts are not included in your cash flow summary.

DATE	TRANSACTION	DESCRIPTION	AMOUNT	DATE	TRANSACTION	DESCRIPTION	AMOUNT
04/01		BEGINNING BALANCE	4,469.17	04/30		ENDING BALANCE	4,469.21
04/29	REINVEST INT	STANDARD BANK DEPOSIT	0.04				

APRIL 1, 2022 - APRIL 30, 2022 ACCOUNT NUMBER: 4809-6407

Bank Deposits Through Teller

April 1 - April 30

Wells Fargo Bank, N.A. (Member FDIC)

Account number 1066761436

Questions? Call us at 1-800-266-6263

Deposits made in a bank branch on the last business day of the month will typically appear on your next statement.

DATE	TRANSACTION	DESCRIPTION	AMOUNT	BANK BALANCE
04/01		BEGINNING BALANCE		\$0.00
04/30		ENDING BALANCE		\$0.00