



## **SNAPSHOT**

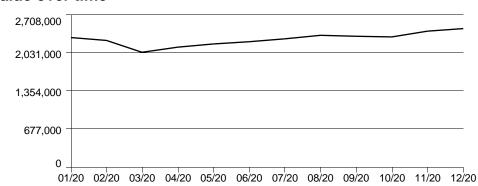
# THE OHIO PROVIDER RESOURCE ASSOCIATION

DECEMBER 1, 2020 - DECEMBER 31, 2020 ACCOUNT NUMBER: 4809-6407

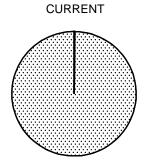
## **Progress summary**

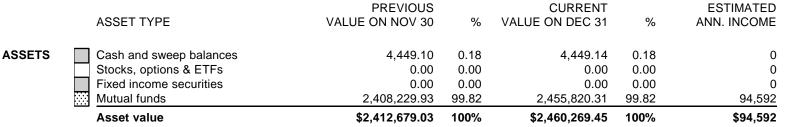
Closing value	\$2,460,269.45	\$2,460,269.45
Change in value	47,590.42	175,269.11
Securities withdrawn	0.00	0.00
Cash withdrawn	0.00	0.00
Securities deposited	0.00	0.00
Cash deposited	0.00	0.00
Opening value	\$2,412,679.03	\$2,285,000.34
	THIS PERIOD	THIS YEAR

#### Value over time



## **Portfolio summary**





## SNAPSHOT

#### THE OHIO PROVIDER RESOURCE **ASSOCIATION**

DECEMBER 1, 2020 - DECEMBER 31, 2020 ACCOUNT NUMBER: 4809-6407

Cash flow summary		THIS PERIOD	THIS YEAR
•	Opening value of cash and sweep balances	\$4,449.10	
	Income and distributions	15,800.25	100,853.26
	Securities sold and redeemed	0.00	410,076.28
	Net additions to cash	\$15,800.25	\$510,929.54
	Securities purchased	-15,800.21	-509,925.61
	Net subtractions from cash	-\$15,800.21	-\$509,925.61
	Closing value of cash and sweep balances	\$4,449.14	
Income summary *		THIS PERIOD	THIS YEAR
TAXABLE	Money market/sweep funds	0.04	3.24
	Interest	0.00	850.00
	Ordinary dividends and ST capital gains	10,992.10	88,532.38
	Long term capital gains	4,808.11	4,808.11
	Total taxable income	\$15,800.25	\$94,193.73
	Total federally tax-exempt income	\$0.00	\$0.00
	Total income	\$15,800.25	\$94,193.73

<sup>\*</sup> Certain distributions made in the current year are reported as prior year income according to IRS regulations. This may cause a difference between Cash Flow and Income Summary totals.

## **Gain/loss summary**

	UNREALIZED	THIS PERIOD REALIZED	THIS YEAR REALIZED
Short term (S)	33,040.64	0.00	-9,260.78
Long term (L)	191,171.83	0.00	-8,434.92
Total	\$224,212.47	\$0.00	-\$17,695.70





## SNAPSHOT

# THE OHIO PROVIDER RESOURCE ASSOCIATION

DECEMBER 1, 2020 - DECEMBER 31, 2020

ACCOUNT NUMBER: 4809-6407

#### **Your Financial Advisor**

THE PATTERSON MATOLA ALEXANDER 6515 LONGSHORE LOOP PRIVATE WEALTH MANAGEMENT GROUP STE 200

Phone: 844-406-5242 / 800-446-4260 DUBLIN, OH 43017

## **Account profile**

Full account name: THE OHIO PROVIDER RESOURCE

ASSOCIATION

Account type: Brokerage Cash Services

Brokerage account number: 4809-6407
Brokerage Cash Services number: 1066761436
Tax status: Non-Profit

Investment objective/Risk tolerance:\* MODERATE INCOME
Time horizon:\* MODERATE (5-10 YEARS)

Liquidity needs:\* MODERATE
Cost Basis Election: First in, First out

Sweep option: STANDARD BANK DEPOSIT

\*For more information, please visit us at: www.wellsfargoadvisors.com/disclosures

#### **Available funds**

Your total available funds	\$4,449.14
Available for loan	0.00
Money market and sweep funds	4,449.14
Cash	0.00

#### Client service information

Client service: 800-266-6263 En español: 800-326-8977

Website: www.wellsfargoadvisors.com

### For your consideration

Go paperless. Accessing your account documents online is easy, secure, and costs nothing. Sign on to wellsfargoadvisors.com with your Access Online Username and Password, select Statements & Docs, and then click on the Delivery Preferences Quick Link. Choose Electronic Delivery to go paperless or select specific account documents for electronic delivery. If you do not have a Username and Password, visit wellsfargoadvisors.com/signup or call 1-877-879-2495 for enrollment assistance.

## **Document delivery status**

	Paper	Electronic
Statements:	Χ	
Trade confirmations:	Χ	
Tax documents:	X	
Shareholder communications:	X	
Other documents:	X	

DECEMBER 1, 2020 - DECEMBER 31, 2020

ACCOUNT NUMBER: 4809-6407

#### Additional information

Gross proceeds THIS PERIOD THIS YEAR 410,076.28

#### Portfolio detail

## **Cash and Sweep Balances**

Sweep Balances - You have the right, in the course of normal business operations, to withdraw balances in the Bank Deposit Sweep Program(s) or redeem shares of the money market mutual fund used in the sweep, subject to any open commitments in any of your accounts and have the proceeds returned to your accounts or remitted to you. Note, however, that as required by federal banking regulations, the banks in the Bank Deposit Sweep Program(s) reserve the right to require seven days prior notice before permitting a transfer out of the Bank Deposit Sweep Program(s). In addition, the money market mutual funds in the sweep reserve the right to require one or more day's prior notice before permitting withdrawals.

Standard Bank Deposit Sweep - Consists of monies generally first held at Wells Fargo Bank, N.A. and (if amounts exceed \$250,000) at one or more Wells Fargo affiliated banks. Expanded Bank Deposit Sweep - Consists of monies held at Wells Fargo Bank, N.A. unless indicated otherwise on our public website and (if amounts exceed \$250,000) at one or more Wells Fargo affiliated or nonaffiliated banks.

Brokered Liquid Deposit - Consists of monies held at one or more nonaffiliated and Wells Fargo affiliated banks.

Assets in the Bank Deposit Sweep Program and Brokered Liquid Deposit are not covered by SIPC, but are instead eligible for FDIC insurance of up to \$250,000 per depositor, per institution, in accordance with FDIC rules. For additional information, please contact Your Financial Advisor.

DESCRIPTION	% OF ACCOUNT	ANNUAL PERCENTAGE YIELD EARNED*	CURRENT MARKET VALUE	ESTIMATED ANNUAL INCOME	
STANDARD BANK DEPOSIT	0.18	0.011	4,449.14	0.00	
Interest Period 12/01/20 - 12/31/20					
Total Cash and Sweep Balances	0.18		\$4,449.14	\$0.00	

<sup>\*</sup> APYE measures the total amount of the interest paid on an account based on the interest rate and the frequency of the compounding during the interest period. The annual percentage yield earned is expressed as an annualized rate, based on a 365 day year.

### **Bank Deposit Allocation**

Monies on deposit at each bank are eligible for FDIC insurance of up to \$250,000 per depositor, per bank in accordance with FDIC rules. In those instances where deposit balances exceed the maximum FDIC insurance limits, those deposits will be uninsured. Deposits at each bank are not held in your securities brokerage account and therefore not covered by SIPC. Settlement timing differences will cause balances displayed in this section to vary from those indicated in the Portfolio detail section due to activity that occurs after 2pm ET on the last business day of the month. For additional information, please contact Your Financial Advisor.

Total Bank Deposits	\$4,449.14	
WELLS FARGO BANK, N.A.	4,449.14	12/31
DESCRIPTION	CURRENT VALUE	VALUE DATE

10 OF



DECEMBER 1, 2020 - DECEMBER 31, 2020 ACCOUNT NUMBER: 4809-6407

### **Mutual Funds**

If a portion of your fund position was converted, the 'Client Investment' value may include reinvestments from previously held positions.

#### **Open End Mutual Funds**

Open End Mutual Fund shares are priced at net asset value. Estimated Annual Income and Yield refer to Dividends and Interest Income only, and typically do not reflect Total return.

·	·							ES	STIMATED
DESCRIPTION	% OF ACCOUNT	QUANTITY	ADJ PRICE/ ORIG PRICE	ADJ COST/ ORIG COST	CURRENT PRICE	CURRENT MARKET VALUE	UNREALIZED GAIN/LOSS	ANNUAL INCOME	
PIMCO FDS INCOME FD INSTL CL PIMIX									
On Reinvestment Acquired 12/23/14 L nc		7,681.07300	12.46	95,706.16		93,017.79	-2,688.37		
Acquired 02/01/17 L nc Acquired 03/01/17 L nc		14.39400 59.26200	12.10 12.20	174.31 723.00		174.31 717.66	0.00 -5.34		
Acquired 03/01/17 Linc Acquired 04/03/17 Linc		59.34100	12.23	725.00 726.33		717.66	-5.5 <del>4</del> -7.71		
Acquired 05/01/17 L nc		59.46500	12.27	729.64		720.12	-9.52		
Acquired 06/01/17 L nc Acquired 07/03/17 L nc		59.39100 59.61700	12.33 12.35	732.88 736.27		719.23 721.96	-13.65 -14.31		
Reinvestments L		1,356.54500	12.11	16,438.69		16,427.77	-10.92		
Reinvestments S Total	4.85	497.42700 <b>9,846.51500</b>	11.62 <b>\$12.36</b>	5,781.79 <b>\$121,749.07</b>	12.1100	6,023.83 <b>\$119,241.29</b>	242.04 - <b>\$2,507.78</b>	\$5,947	4.99
Total		stment (Excludin	•	. ,	12.1100	\$99,52	•	Ψ0,547	4.55
		`	•	Reinvestments)		\$19,71;			
PIMCO FUNDS PIMCO INCOME FD CLASS A PONAX On Reinvestment				,		¥ . • , ,			
Acquired 02/22/17 L nc Acquired 02/23/17 L nc Acquired 03/01/17 L nc Acquired 04/03/17 L nc Acquired 05/01/17 L nc Acquired 05/01/17 L nc		40,885.26500 3,284.07200 51.01600 238.92700 239.31200	12.16 12.18 12.20 12.24 12.27	497,164.82 40,000.00 622.40 2,924.47 2,936.36		495,120.56 39,770.11 617.80 2,893.41 2,898.07	-2,044.26 -229.89 -4.60 -31.06 -38.29		
Acquired 06/01/17 L nc Acquired 07/03/17 L nc Acquired 07/31/17 L Acquired 02/19/19 L Acquired 03/25/19 L		238.95600 239.75400 28,294.26000 12,562.81400 8,333.33300	12.34 12.34 12.37 11.94 12.00	2,948.72 2,960.96 350,007.00 150,007.00 100,007.00		2,893.76 2,903.42 342,643.49 152,135.68 100,916.67	-54.96 -57.54 -7,363.51 2,128.68 909.67		
Acquired 05/01/19 L Acquired 01/24/20 S Reinvestments L Reinvestments S		8,298.75500 5,128.20500 11,844.08100 5,822.93100	12.05 12.09 12.07 11.61	100,007.00 62,007.00 142,994.26 67,655.54		100,497.92 62,102.57 143,431.80 70,515.69	490.92 95.57 437.54 2,860.15		

DECEMBER 1, 2020 - DECEMBER 31, 2020 ACCOUNT NUMBER: 4809-6407

### **Mutual Funds**

### **Open End Mutual Funds continued**

								ESTIN	MATED
DESCRIPTION	% OF ACCOUNT	QUANTITY	ADJ PRICE/ ORIG PRICE	ADJ COST/ ORIG COST	CURRENT PRICE	CURRENT MARKET VALUE	UNREALIZED GAIN/LOSS	ANNUAL INCOME	ANNUAL YIELD (%)
Total	61.76	125,461.68100	\$12.13	\$1,522,242.53	12.1100	\$1,519,340.95	-\$2,901.58	\$69,882	4.60
		estment (Excludin s on Client Investr		ents) g Reinvestments)		\$1,311,59 \$207,74			
PIMCO FDS PAC INVT MGMT SER TOTAL RETURN FD CL A PTTAX On Reinvestment Acquired 03/16/20 S Reinvestments S		14,447.13700 737.82500	10.47 10.63	151,261.52 7,847.87		153,139.65 7,820.94	1,878.13 -26.93		
Total	6.54	15,184.96200	\$10.48	\$159,109.39	10.6000	\$160,960.59	\$1,851.20	\$3,629	2.25
	Client Investment (Excluding R Gain/Loss on Client Investmen					\$151,26 \$9,69			
PIMCO FDS PAC INVT MGM LOW DURATION FD CL A PTLAX On Reinvestment Acquired 03/16/20 S Reinvestments S		5,669.34200 57.88200	9.72 9.87	55,106.00 571.83		56,409.94 575.93	1,303.94 4.10		
Total	2.32	5,727.22400	\$9.72	\$55,677.83	9.9500	\$56,985.87	\$1,308.04	\$962	1.69
		estment (Excludin s on Client Investr		ents) g Reinvestments)		\$55,10 \$1,87			
PIMCO FDS PAC INVT MGMT SER STOCKPLUS FD CLASS A PSPAX On Reinvestment Acquired 03/16/20 S Reinvestments S		6,233.93600 229.46500	6.71 9.62	41,829.71 2,208.31		65,518.66 2,411.68	23,688.95 203.37		
Total	2.76	6,463.40100	\$6.81	\$44,038.02	10.5100	\$67,930.34	\$23,892.32	\$1,991	2.93
		estment (Excludin s on Client Investr		ents) g Reinvestments)		\$41,82 \$26,10			



DECEMBER 1, 2020 - DECEMBER 31, 2020 ACCOUNT NUMBER: 4809-6407

### **Mutual Funds**

### **Open End Mutual Funds continued**

								ESTIN	MATED
DESCRIPTION	% OF ACCOUNT	QUANTITY	ADJ PRICE/ ORIG PRICE	ADJ COST/ ORIG COST	CURRENT PRICE	CURRENT MARKET VALUE	UNREALIZED GAIN/LOSS	ANNUAL INCOME	ANNUAL YIELD (%)
PIMCO FDS PAC INVT MGT SER STOCKSPLUS ABSOLUTE RETURN FD CL A PTOAX On Reinvestment Acquired 12/21/18 L Reinvestments L Reinvestments S		18,454.44100 1,769.92800 1,010.74600	8.67 10.36 10.24	160,007.00 18,344.77 10,350.48		226,251.44 21,699.32 12,391.74	66,244.44 3,354.55 2,041.26		
Total	10.58	21,235.11500	\$8.89	\$188,702.25	12.2600	\$260,342.50	\$71,640.25	\$8,027	3.08
		stment (Excluding on Client Investm				\$160,00 \$100,33			
VANGUARD INDEX VANGUARD 500 INDEX FD ADMIRAL SHS VFIAX On Reinvestment Acquired 04/28/14 L nc Acquired 03/22/17 L nc Acquired 06/23/17 L nc Reinvestments L Reinvestments S		724.42800 3.36600 3.29400 36.89500 14.02000	172.54 216.29 224.70 257.80 293.07	125,000.00 728.05 740.17 9,511.68 4,108.85		251,065.00 1,166.55 1,141.60 12,786.71 4,858.91	126,065.00 438.50 401.43 3,275.03 750.06		
Total	11.02	782.00300	\$179.14	\$140,088.75	346.5700	\$271,018.77	\$130,930.02	\$4,153	1.53
		stment (Excluding on Client Investm				\$126,46 \$144,55			
Total Open End Mutual Funds	99.82			\$2,231,607.84		\$2,455,820.31	\$224,212.47	\$94,592	3.85
Total Mutual Funds	99.82	·		\$2,231,607.84		\$2,455,820.31	\$224,212.47	\$94,592	3.85

nc Cost information for this tax lot is not covered by IRS reporting requirements. Unless indicated, cost for all other lots will be reported to the IRS.

DECEMBER 1, 2020 - DECEMBER 31, 2020 ACCOUNT NUMBER: 4809-6407

# **Activity detail**

Incom	hac a	distrib	IITIANE

DATE	ACCOUNT TYPE	TRANSACTION	QUANTITY	DESCRIPTION	PRICE	AMOUNT
12/01	Cash	DIVIDEND		PIMCO FDS INCOME FD INSTL CL 113020 9,813.71600 AS OF 11/30/20		392.60
12/01	Cash	DIVIDEND		PIMCO FUNDS PIMCO INCOME FD CLASS A 113020 125,084.43900 AS OF 11/30/20		4,515.59
12/01	Cash	DIVIDEND		PIMCO FDS PAC INVT MGMT SER TOTAL RETURN FD CL A 113020 14,636.08400 AS OF 11/30/20		235.67
12/01	Cash	DIVIDEND		PIMCO FDS PAC INVT MGM LOW DURATION FD CL A 113020 5,722.97500 AS OF 11/30/20		42.24
12/10	Cash	SHRT TRM GAIN		PIMCO FDS PAC INVT MGMT SER TOTAL RETURN FD CL A 120920 14,657.56700 AS OF 12/09/20		4,133.87
12/10	Cash	LT CAP GAIN		PIMCO FDS PAC INVT MGMT SER TOTAL RETURN FD CL A 120920 14,657.56700 AS OF 12/09/20		1,435.42
12/10	Cash	LT CAP GAIN		PIMCO FDS PAC INVT MGMT SER STOCKPLUS FD CLASS A 120920 6,373.86700 AS OF 12/09/20		785.26
12/10	Cash	LT CAP GAIN		PIMCO FDS PAC INVT MGT SER STOCKSPLUS ABSOLUTE RETURN FD CL A 120920 20,981.43900 AS OF 12/09/20		2,587.43





DECEMBER 1, 2020 - DECEMBER 31, 2020 ACCOUNT NUMBER: 4809-6407

# **Activity detail continued**

PRIOF
PRICE
PRICE AMOUNT
1,079.62
T37.39
T 455.12 LUTE
IT 0.04
me and distributions: \$15,800.25
PRICE AMOUNT
-392.60
-4,515.59
-235.67 RN
M -42.24
-4,133.87 RN
GI GI

DECEMBER 1, 2020 - DECEMBER 31, 2020 ACCOUNT NUMBER: 4809-6407

## **Activity detail continued**

Securities purchased

AMOUNT	PRICE	DESCRIPTION	QUANTITY	TRANSACTION	ACCOUNT TYPE	DATE
-1,435.42		PIMCO FDS PAC INVT MGMT SER TOTAL RETURN FD CL A REINVEST AT 10.560	135.93000	REINVESTMENT	Cash	12/10
-785.26		PIMCO FDS PAC INVT MGMT SER STOCKPLUS FD CLASS A REINVEST AT 10.280	76.38700	REINVESTMENT	Cash	12/10
-2,587.43		PIMCO FDS PAC INVT MGT SER STOCKSPLUS ABSOLUTE RETURN FD CL A REINVEST AT 11.960	216.34000	REINVESTMENT	Cash	12/10
-1,079.62		VANGUARD INDEX VANGUARD 500 INDEX FD ADMIRAL SHS REINVEST AT 340.800	3.16800	REINVEST DIV	Cash	12/22
-137.39		PIMCO FDS PAC INVT MGMT SER STOCKPLUS FD CLASS A REINVEST AT 10.450	13.14700	REINVEST DIV	Cash	12/29
-455.12		PIMCO FDS PAC INVT MGT SER STOCKSPLUS ABSOLUTE RETURN FD CL A REINVEST AT 12.190	37.33600	REINVEST DIV	Cash	12/29
-\$15,800.21		Total Securities purchased:				

## Cash sweep activity

Our Cash Sweep program allows you to earn a return on the idle cash balances in your account by automatically investing such balances into one of our cash sweep options. These 'sweep transactions' may represent a net amount for the day and occur on settlement date. The following section displays transfers into and out of your sweep option. Transactions displayed here are Transfer To, Transfer From and Reinvested Dividends and Interest. These transaction amounts are not included in your cash flow summary.

DATE	TRANSACTION	DESCRIPTION	AMOUNT	DATE	TRANSACTION	DESCRIPTION	AMOUNT
12/01		BEGINNING BALANCE	4,449.10	12/31		ENDING BALANCE	4,449.14
12/31	REINVEST INT	STANDARD BANK DEPOSIT	0.04				





DECEMBER 1, 2020 - DECEMBER 31, 2020 ACCOUNT NUMBER: 4809-6407

Rank	Deno	sits	Throu	ıah	<b>Teller</b>
Daiir		JILJ.		JULI	I CIICI

December 1 - December 31

Wells Fargo Bank, N.A. (Member FDIC)

**Account number 1066761436** 

Questions? Call us at 1-800-266-6263

Deposits made in a bank branch on the last business day of the month will typically appear on your next statement.

DATE	TRANSACTION	DESCRIPTION	AMOUNT	BANK BALANCE
12/01		BEGINNING BALANCE		\$0.00
12/31		ENDING BALANCE		\$0.00

