



SNAPSHOT

206,000

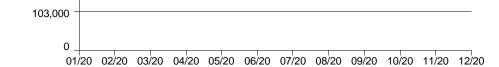
THE OPRA FOUNDATION

DECEMBER 1, 2020 - DECEMBER 31, 2020 ACCOUNT NUMBER: 2188-6115

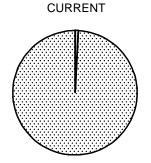
Progress summary

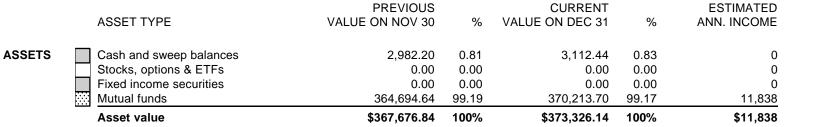
20,784.96
0.00
0.00
0.00
0.00
\$352,541.18
THIS YEAR





Portfolio summary





SNAPSHOT I

THE OPRA FOUNDATION

DECEMBER 1, 2020 - DECEMBER 31, 2020 ACCOUNT NUMBER: 2188-6115

Cash flow summary		THIS PERIOD	THIS YEAR
·	Opening value of cash and sweep balances	\$2,982.20	
	Income and distributions	1,558.06	11,531.92
	Securities sold and redeemed	0.00	64,578.43
	Net additions to cash	\$1,558.06	\$76,110.35
	Securities purchased	-1,427.82	-81,094.07
	Net subtractions from cash	-\$1,427.82	-\$81,094.07
	Closing value of cash and sweep balances	\$3,112.44	
Income summary *		THIS PERIOD	THIS YEAR
TAXAB	LE Money market/sweep funds	0.03	0.97
	Ordinary dividends and ST capital gains	1,447.13	10,640.80
	Long term capital gains	110.90	110.90
	Total taxable income	\$1,558.06	\$10,752.67
	Total federally tax-exempt income	\$0.00	\$0.00
	Total income	\$1,558.06	\$10,752.67

Gain/loss summary

	UNREALIZED	THIS PERIOD REALIZED	THIS YEAR REALIZED
Short term (S)	1,561.24	0.00	613.37
Long term (L)	5,287.20	0.00	-9,901.84
Total	\$6,848.44	\$0.00	-\$9,288.47





SNAPSHOT

THE OPRA FOUNDATION

DECEMBER 1, 2020 - DECEMBER 31, 2020

ACCOUNT NUMBER: 2188-6115

Your Financial Advisor

THE PATTERSON MATOLA ALEXANDER 6515 LONGSHORE LOOP

PRIVATE WEALTH MANAGEMENT GROUP STE 200

Phone: 844-406-5242 / 800-446-4260 DUBLIN, OH 43017

Account profile

Full account name: THE OPRA FOUNDATION Account type: Brokerage Cash Services

Brokerage account number: 2188-6115
Brokerage Cash Services number: 7149855285
Tax status: Non-Profit

Investment objective/Risk tolerance:* MODERATE INCOME Time horizon:* MODERATE (5-10 YEARS)

Liquidity needs:* MODERATE
Cost Basis Election: First in, First out

Sweep option: STANDARD BANK DEPOSIT

Available funds

Your total available funds	\$3,112.44
Available for loan	0.00
Money market and sweep funds	3,112.44
Cash	0.00

Client service information

Client service: 800-266-6263 En español: 800-326-8977

Website: www.wellsfargoadvisors.com

For your consideration

Go paperless. Accessing your account documents online is easy, secure, and costs nothing. Sign on to **wellsfargoadvisors.com** with your Access Online Username and Password, select **Statements & Docs**, and then click on the **Delivery Preferences** Quick Link. Choose **Electronic Delivery** to go paperless or select specific account documents for electronic delivery. If you do not have a Username and Password, visit **wellsfargoadvisors.com/signup** or call 1-877-879-2495 for enrollment assistance.

Document delivery status

	Paper	Electronic
Statements:	X	
Trade confirmations:	Χ	
Tax documents:	Χ	
Shareholder communications:	X	
Other documents:	X	

^{*}For more information, please visit us at: www.wellsfargoadvisors.com/disclosures

DECEMBER 1, 2020 - DECEMBER 31, 2020

ACCOUNT NUMBER: 2188-6115

Additional information

THIS PERIOD THIS YEAR
Gross proceeds 0.00 64,578.43

Portfolio detail

Cash and Sweep Balances

Sweep Balances - You have the right, in the course of normal business operations, to withdraw balances in the Bank Deposit Sweep Program(s) or redeem shares of the money market mutual fund used in the sweep, subject to any open commitments in any of your accounts and have the proceeds returned to your accounts or remitted to you. Note, however, that as required by federal banking regulations, the banks in the Bank Deposit Sweep Program(s) reserve the right to require seven days prior notice before permitting a transfer out of the Bank Deposit Sweep Program(s). In addition, the money market mutual funds in the sweep reserve the right to require one or more day's prior notice before permitting withdrawals.

Standard Bank Deposit Sweep - Consists of monies generally first held at Wells Fargo Bank, N.A. and (if amounts exceed \$250,000) at one or more Wells Fargo affiliated banks. Expanded Bank Deposit Sweep - Consists of monies held at Wells Fargo Bank, N.A. unless indicated otherwise on our public website and (if amounts exceed \$250,000) at one or more Wells Fargo affiliated or nonaffiliated banks.

Brokered Liquid Deposit - Consists of monies held at one or more nonaffiliated and Wells Fargo affiliated banks.

Assets in the Bank Deposit Sweep Program and Brokered Liquid Deposit are not covered by SIPC, but are instead eligible for FDIC insurance of up to \$250,000 per depositor, per institution, in accordance with FDIC rules. For additional information, please contact Your Financial Advisor.

DESCRIPTION	% OF ACCOUNT	ANNUAL PERCENTAGE YIELD EARNED*	CURRENT MARKET VALUE	ESTIMATED ANNUAL INCOME	
STANDARD BANK DEPOSIT	0.83	0.012	3,112.44	0.00	
Interest Period 12/01/20 - 12/31/20					
Total Cash and Sweep Balances	0.83		\$3,112.44	\$0.00	

^{*} APYE measures the total amount of the interest paid on an account based on the interest rate and the frequency of the compounding during the interest period. The annual percentage yield earned is expressed as an annualized rate, based on a 365 day year.

Bank Deposit Allocation

Monies on deposit at each bank are eligible for FDIC insurance of up to \$250,000 per depositor, per bank in accordance with FDIC rules. In those instances where deposit balances exceed the maximum FDIC insurance limits, those deposits will be uninsured. Deposits at each bank are not held in your securities brokerage account and therefore not covered by SIPC. Settlement timing differences will cause balances displayed in this section to vary from those indicated in the Portfolio detail section due to activity that occurs after 2pm ET on the last business day of the month. For additional information, please contact Your Financial Advisor.

Total Bank Deposits	\$3,112.44	
WELLS FARGO BANK, N.A.	3,112.44	12/31
DESCRIPTION	CURRENT VALUE	AS OF VALUE DATE



DECEMBER 1, 2020 - DECEMBER 31, 2020 ACCOUNT NUMBER: 2188-6115

Mutual Funds

If a portion of your fund position was converted, the 'Client Investment' value may include reinvestments from previously held positions.

Open End Mutual Funds

Open End Mutual Fund shares are priced at net asset value. Estimated Annual Income and Yield refer to Dividends and Interest Income only, and typically do not reflect Total return.

								ESTI	MATED
DESCRIPTION	% OF ACCOUNT	QUANTITY	ADJ PRICE/ ORIG PRICE	ADJ COST/ ORIG COST	CURRENT PRICE	CURRENT MARKET VALUE	UNREALIZED GAIN/LOSS	ANNUAL INCOME	ANNUAL YIELD (%)
HARBOR FD INTL FD INSTL CL HAINX On Reinvestment Acquired 01/26/17 L nc Reinvestments L		173.76600 139.07100	62.58 36.84	10,875.57 5,123.64		7,656.13 6,127,46	-3,219.44 1,003.82		
Reinvestments S		3.29000	43.88	144.37		144.96	0.59		
Total	3.73	316.12700	\$51.07	\$16,143.58	44.0600	\$13,928.55	-\$2,215.03	\$146	1.05
		stment (Excludin on Client Investn		ts) Reinvestments)		\$10,879 \$3,052			
AMERICAN FUNDS NEW WORLD FUND CL F2 NFFFX On Reinvestment Acquired 01/26/17 L nc Reinvestments L Reinvestments S		192.25500 17.49100 0.74500	49.31 64.77 86.65	9,480.81 1,133.01 64.56		16,858.84 1,533.78 65.33	7,378.03 400.77 0.77		
Total	4.94	210.49100	\$50.73	\$10,678.38	87.6900	\$18,457.95	\$7,779.57	\$65	0.35
	Client Investment (Excluding Reinvestments) \$9,480.81 Gain/Loss on Client Investment (Including Reinvestments) \$8,977.14								
PIMCO FDS INCOME FD INSTL CL PIMIX On Reinvestment Acquired 01/26/17 L nc Acquired 02/01/17 L nc Acquired 03/01/17 L nc Acquired 04/03/17 L nc Acquired 05/01/17 L nc Acquired 06/01/17 L nc Acquired 07/03/17 L nc Acquired 07/03/17 L nc Reinvestments L Reinvestments S		485.14300 0.61400 2.20700 2.21100 2.21400 2.21200 2.22400 71.29700 30.21300	11.98 12.11 12.19 12.23 12.27 12.33 12.35 12.07 11.62	5,816.86 7.44 26.92 27.06 27.17 27.29 27.47 861.05 351.18		5,875.08 7.44 26.73 26.77 26.81 26.79 26.93 863.41 365.87	58.22 0.00 -0.19 -0.29 -0.36 -0.50 -0.54 2.36 14.69		

DECEMBER 1, 2020 - DECEMBER 31, 2020 ACCOUNT NUMBER: 2188-6115

Mutual Funds

Open End Mutual Funds continued

								ESTI	MATED
DESCRIPTION	% OF ACCOUNT	QUANTITY	ADJ PRICE/ ORIG PRICE	ADJ COST/ ORIG COST	CURRENT PRICE	CURRENT MARKET VALUE	UNREALIZED GAIN/LOSS	ANNUAL INCOME	ANNUAL YIELD (%)
Total	1.94	598.33500	\$11.99	\$7,172.44	12.1100	\$7,245.83	\$73.39	\$361	4.99
		stment (Excluding on Client Investm				\$5,960 \$1,28			
PIMCO FUNDS PIMCO INCOME FD CLASS A PONAX On Reinvestment Acquired 02/22/17 L nc Acquired 03/01/17 L nc Acquired 05/01/17 L nc Acquired 06/01/17 L nc Acquired 07/03/17 L nc Acquired 07/03/17 L nc Acquired 07/03/17 L nc Acquired 01/13/20 S Reinvestments L Reinvestments S		9,266.40700 8.39900 38.95800 39.01900 38.96000 39.09600 4,966.88700 1,251.67500 735.99500	12.16 12.20 12.24 12.26 12.34 12.34 12.08 12.07 11.60	112,679.51 102.47 476.85 478.76 480.77 482.83 60,007.00 15,117.16 8,540.83		112,216.19 101.71 471.78 472.52 471.81 473.45 60,148.99 15,157.79 8,912.90	-463.32 -0.76 -5.07 -6.24 -8.96 -9.38 141.99 40.63 372.07		
Total	53.15	16,385.39600	\$12.11	\$198,366.18	12.1100	\$198,427.14	\$60.96	\$9,127	4.60
		stment (Excluding on Client Investm				\$174,708 \$23,718			
PIMCO FDS PAC INVT MGMT SER SHORT TERM FD CLASS A PSHAX On Reinvestment Acquired 02/23/17 L nc Acquired 03/01/17 L nc Acquired 05/01/17 L nc Acquired 05/01/17 L nc Acquired 06/01/17 L nc Acquired 07/03/17 L nc Acquired 07/03/17 L nc Reinvestments L Reinvestments S		11,405.29500 2.22900 13.88600 13.25200 14.06300 15.57700 655.43000 202.65400	9.82 9.82 9.81 9.83 9.82 9.84 9.82 9.76	112,000.00 21.89 136.36 130.27 138.10 153.43 6,438.50 1,979.13		112,114.05 21.91 136.50 130.27 138.24 153.12 6,442.88 1,992.08	114.05 0.02 0.14 0.00 0.14 -0.31 4.38 12.95		
Total	32.45	12,322.38600	\$9.82	\$120,997.68	9.8300	\$121,129.05	\$131.37	\$1,799	1.49
		stment (Excluding on Client Investm				\$112,586 \$8,549			



DECEMBER 1, 2020 - DECEMBER 31, 2020 ACCOUNT NUMBER: 2188-6115

Mutual Funds

Open End Mutual Funds continued

								ESTIM	MATED
DESCRIPTION	% OF ACCOUNT	QUANTITY	ADJ PRICE/ ORIG PRICE	ADJ COST/ ORIG COST	CURRENT PRICE	CURRENT MARKET VALUE	UNREALIZED GAIN/LOSS	ANNUAL INCOME	ANNUAL YIELD (%)
PIMCO FDS PAC INVT MGT SER STOCKSPLUS ABSOLUTE RETURN FD CL A PTOAX									
Acquired 01/24/20 S	2.95	899.28100	11.12	10,007.00	12.2600	11,025.18	1,018.18	340	3.08
Total Open End Mutual Funds	99.17			\$363,365.26		\$370,213.70	\$6,848.44	\$11,838	3.20
Total Mutual Funds	99.17			\$363,365.26		\$370,213.70	\$6,848.44	\$11,838	3.20

nc Cost information for this tax lot is not covered by IRS reporting requirements. Unless indicated, cost for all other lots will be reported to the IRS.

Activity detail

Income and distributions

DATE	ACCOUNT TYPE	TRANSACTION	QUANTITY	DESCRIPTION	PRICE	AMOUNT
12/01	Cash	DIVIDEND		PIMCO FDS INCOME FD INSTL CL 113020 596.34300 AS OF 11/30/20		23.84
12/01	Cash	DIVIDEND		PIMCO FUNDS PIMCO INCOME FD CLASS A 113020 16,336.12300 AS OF 11/30/20		589.80
12/01	Cash	DIVIDEND		PIMCO FDS PAC INVT MGMT SER SHORT TERM FD CLASS A 113020 12,260.77400 AS OF 11/30/20		53.03
12/10	Cash	LT CAP GAIN		PIMCO FDS PAC INVT MGT SER STOCKSPLUS ABSOLUTE RETURN FD CL A 120920 899.28100 AS OF 12/09/20		110.90

DECEMBER 1, 2020 - DECEMBER 31, 2020 ACCOUNT NUMBER: 2188-6115

Activity detail continued

Income	and distributions					
DATE	ACCOUNT TYPE	TRANSACTION	QUANTITY	DESCRIPTION	PRICE	AMOUNT
12/18	Cash	DIVIDEND		HARBOR FD INTL FD INSTL CL 121720 312.83700 AS OF 12/17/20		144.37
12/18	Cash	DIVIDEND		AMERICAN FUNDS NEW WORLD FUND CL F2 121820 209.74600		64.56
12/29	Cash	DIVIDEND		PIMCO FDS PAC INVT MGMT SER SHORT TERM FD CLASS A 122820 12,266.15200 AS OF 12/28/20		552.22
12/29	Cash	DIVIDEND		PIMCO FDS PAC INVT MGT SER STOCKSPLUS ABSOLUTE RETURN FD CL A 122820 899.28100 AS OF 12/28/20		19.31
12/31	Cash	INTEREST		STANDARD BANK DEPOSIT 123120 3,112		0.03
				Total Income and distributions:		\$1,558.06
Securit	ies purchased					
DATE	ACCOUNT TYPE	TRANSACTION	QUANTITY	DESCRIPTION	PRICE	AMOUNT
12/01	Cash	REINVEST DIV	1.99200	PIMCO FDS INCOME FD INSTL CL REINVEST AT 11.970		-23.84
12/01	Cash	REINVEST DIV	49.27300	PIMCO FUNDS PIMCO INCOME FD CLASS A REINVEST AT 11.970		-589.80
12/01	Cash	REINVEST DIV	5.37800	PIMCO FDS PAC INVT MGMT SER SHORT TERM FD CLASS A REINVEST AT 9.860		-53.03
12/18	Cash	REINVEST DIV	3.29000	HARBOR FD INTL FD INSTL CL REINVEST AT 43.880		-144.37



DECEMBER 1, 2020 - DECEMBER 31, 2020 ACCOUNT NUMBER: 2188-6115

Activity detail continued

Securities purchased

DATE	ACCOUNT TYPE	TRANSACTION	QUANTITY	DESCRIPTION	PRICE	AMOUNT
12/18	Cash	REINVEST DIV	0.74500	AMERICAN FUNDS NEW WORLD FUND CL F2 REINVEST AT 86.710		-64.56
12/29	MGMT SER SHORT TERM CLASS A		MGMT SER SHORT TERM FD		-552.22	

Total Securities purchased: -\$1,427.82

Cash sweep activity

Our Cash Sweep program allows you to earn a return on the idle cash balances in your account by automatically investing such balances into one of our cash sweep options. These 'sweep transactions' may represent a net amount for the day and occur on settlement date. The following section displays transfers into and out of your sweep option. Transactions displayed here are Transfer To, Transfer From and Reinvested Dividends and Interest. These transaction amounts are not included in your cash flow summary.

DATE	TRANSACTION	DESCRIPTION	AMOUNT	DATE	TRANSACTION	DESCRIPTION	AMOUNT
12/01 12/11	TRANSFER TO	BEGINNING BALANCE STANDARD BANK DEPOSIT	2,982.20 110.90	12/31 12/31	REINVEST INT	STANDARD BANK DEPOSIT ENDING BALANCE	0.03 3.112.44
12/30	TRANSFER TO	STANDARD BANK DEPOSIT	19.31	12/01			0,112.11

DECEMBER 1, 2020 - DECEMBER 31, 2020 ACCOUNT NUMBER: 2188-6115

Bank Deposits Through Teller

December 1 - December 31

Wells Fargo Bank, N.A. (Member FDIC)

Account number 7149855285

Questions? Call us at 1-800-266-6263

Deposits made in a bank branch on the last business day of the month will typically appear on your next statement.

DATE	TRANSACTION	DESCRIPTION	AMOUNT	BANK BALANCE
12/01		BEGINNING BALANCE		\$0.00
12/31		ENDING BALANCE		\$0.00