



SNAPSHOT

THE OHIO PROVIDER RESOURCE ASSOCIATION

APRIL 1, 2020 - APRIL 30, 2020 ACCOUNT NUMBER: 4809-6407

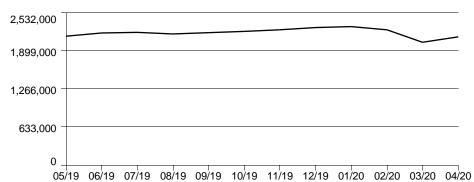
Progress summary

Clasina value	60 400 240 0 E	60 400 240 0 E
Change in value	90,368.62	-155,651.49
Securities withdrawn	0.00	0.00
Cash withdrawn	0.00	0.00
Securities deposited	0.00	0.00
Cash deposited	0.00	0.00
Opening value	\$2,038,980.23	\$2,285,000.34
	THIS PERIOD	THIS YEAR

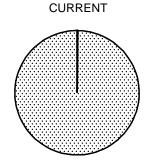
Closing value

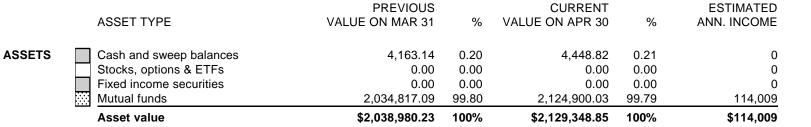
\$2,129,348.85 \$2,129,348.85

Value over time



Portfolio summary





SNAPSHOT

THE OHIO PROVIDER RESOURCE ASSOCIATION

APRIL 1, 2020 - APRIL 30, 2020 ACCOUNT NUMBER: 4809-6407

Cash) fl	ow	sum	mary

	THIS PERIOD	THIS YEAR
Opening value of cash and sweep balances	\$4,163.14	
Income and distributions	7,285.86	31,741.40
Securities sold and redeemed	0.00	410,076.28
Net additions to cash	\$7,285.86	\$441,817.68
Securities purchased	-7,000.18	-440,814.07
Net subtractions from cash	-\$7,000.18	-\$440,814.07
Closing value of cash and sweep balances	\$4,448.82	

Income summary *

Total income	\$7,285.86	\$25,081.87
Total federally tax-exempt income	\$0.00	\$0.00
Total taxable income	\$7,285.86	\$25,081.87
Ordinary dividends and ST capital gains	7,285.82	24,228.95
Interest	0.00	850.00
Money market/sweep funds	0.04	2.92
	THIS PERIOD	THIS YEAR
	Ordinary dividends and ST capital gains Total taxable income Total federally tax-exempt income	Money market/sweep funds 0.04 Interest 0.00 Ordinary dividends and ST capital gains 7,285.82 Total taxable income \$7,285.86 Total federally tax-exempt income \$0.00

^{*} Certain distributions made in the current year are reported as prior year income according to IRS regulations. This may cause a difference between Cash Flow and Income Summary totals.

Gain/loss summary

	UNREALIZED	THIS PERIOD REALIZED	THIS YEAR REALIZED
Short term (S)	-5,901.58	0.00	-9,260.78
Long term (L)	-31,694.69	0.00	-8,434.92
Total	-\$37,596.27	\$0.00	-\$17,695.70





SNAPSHOT

THE OHIO PROVIDER RESOURCE ASSOCIATION

APRIL 1, 2020 - APRIL 30, 2020 ACCOUNT NUMBER: 4809-6407

Your Financial Advisor

THE PATTERSON MATOLA ALEXANDER / 6515 LONGSHORE LOOP ROSE PRIVATE WEALTH MGMT GROUP STE 200

Phone: 844-406-5242 / 800-446-4260 DUBLIN, OH 43017

Account profile

Full account name: THE OHIO PROVIDER RESOURCE

ASSOCIATION

Account type: Brokerage Cash Services

Brokerage account number: 4809-6407
Brokerage Cash Services number: 1066761436
Tax status: Non-Profit

Investment objective/Risk tolerance:* MODERATE INCOME
Time horizon:* MODERATE (5-10 YEARS)

Liquidity needs:* MODERATE
Cost Basis Election: First in, First out

Sweep option: STANDARD BANK DEPOSIT

*For more information, please visit us at: www.wellsfargoadvisors.com/disclosures

Available funds

Your total available funds	\$4.448.82
Available for loan	0.00
Money market and sweep funds	4,448.82
Cash	0.00

Client service information

Client service: 800-266-6263 En español: 800-326-8977

Website: www.wellsfargoadvisors.com

For your consideration

Go paperless. Accessing your account documents online is easy, secure, and costs nothing. Sign on to **wellsfargoadvisors.com** with your Access Online Username and Password, select **Statements & Docs**, and then click on the **Delivery Preferences** Quick Link. Choose **Electronic Delivery** to go paperless or select specific account documents for electronic delivery. If you do not have a Username and Password, visit **wellsfargoadvisors.com/signup** or call 1-877-879-2495 for enrollment assistance.

Document delivery status

	Paper	Electronic
Statements:	X	
Trade confirmations:	Χ	
Tax documents:	Χ	
Shareholder communications:	X	
Other documents:	X	

APRIL 1, 2020 - APRIL 30, 2020 ACCOUNT NUMBER: 4809-6407

Additional information

Gross proceeds THIS PERIOD THIS YEAR 410,076.28

Portfolio detail

Cash and Sweep Balances

Sweep Balances - You have the right, in the course of normal business operations, to withdraw balances in the Bank Deposit Sweep Program(s) or redeem shares of the money market mutual fund used in the sweep, subject to any open commitments in any of your accounts and have the proceeds returned to your accounts or remitted to you. Note, however, that as required by federal banking regulations, the banks in the Bank Deposit Sweep Program(s) reserve the right to require seven days prior notice before permitting a transfer out of the Bank Deposit Sweep Program(s). In addition, the money market mutual funds in the sweep reserve the right to require one or more day's prior notice before permitting withdrawals.

Standard Bank Deposit Sweep - Consists of monies held at Wells Fargo Bank, N.A. and (if amounts exceed \$250,000) at one Wells Fargo affiliated bank. Expanded Bank Deposit Sweep - Consists of monies held at Wells Fargo Bank, N.A. and (if amounts exceed \$250,000) at one or more Wells Fargo affiliated or nonaffiliated banks. Brokered Liquid Deposit - Consists of monies held at one or more nonaffiliated and Wells Fargo affiliated banks.

Assets in the Bank Deposit Sweep Program and Brokered Liquid Deposit are not covered by SIPC, but are instead eligible for FDIC insurance of up to \$250,000 per depositor, per institution, in accordance with FDIC rules. For additional information, please contact Your Financial Advisor.

DESCRIPTION	% OF ACCOUNT	ANNUAL PERCENTAGE YIELD EARNED*	CURRENT MARKET VALUE	ESTIMATED ANNUAL INCOME	
STANDARD BANK DEPOSIT	0.21	0.01	4,448.82	0.00	
Interest Period 04/01/20 - 04/30/20					
Total Cash and Sweep Balances	0.21		\$4,448.82	\$0.00	

^{*} APYE measures the total amount of the interest paid on an account based on the interest rate and the frequency of the compounding during the interest period. The annual percentage yield earned is expressed as an annualized rate, based on a 365 day year.



APRIL 1, 2020 - APRIL 30, 2020 ACCOUNT NUMBER: 4809-6407

Mutual Funds

If a portion of your fund position was converted, the 'Client Investment' value may include reinvestments from previously held positions.

Open End Mutual Funds

Open End Mutual Fund shares are priced at net asset value. Estimated Annual Income and Yield refer to Dividends and Interest Income only, and typically do not reflect Total return.

·	•							ESTIN	MATED
DESCRIPTION	% OF ACCOUNT	QUANTITY	ADJ PRICE/ ORIG PRICE	ADJ COST/ ORIG COST	CURRENT PRICE	CURRENT MARKET VALUE	UNREALIZED GAIN/LOSS	ANNUAL INCOME	ANNUAL YIELD (%)
PIMCO FDS INCOME FD INSTL CL PIMIX On Reinvestment									
Acquired 12/23/14 L nc Acquired 02/01/17 L nc		7,681.07300 14.39400	12.46 12.10	95,706.16 174.31		85,643.96 160.49	-10,062.20 -13.82		
Acquired 03/01/17 L nc		59.26200	12.20	723.00		660.77	-62.23		
Acquired 04/03/17 L nc Acquired 05/01/17 L nc		59.34100 59.46500	12.23 12.27	726.33 729.64		661.65 663.03	-64.68 -66.61		
Acquired 06/01/17 L nc		59.39100	12.33	732.88		662.21	-70.67		
Acquired 07/03/17 L nc Reinvestments L		59.61700 992.87900	12.35 12.15	736.27 12,069.32		664.73 11,070.61	-71.54 -998.71		
Reinvestments S		541.56800	11.92	6,458.13		6,038.48	-419.65		
Total	4.99	9,526.99000	\$12.39	\$118,056.04	11.1500	\$106,225.93	-\$11,830.11	\$6,782	6.38
		stment (Excludin				\$99,52			
	Gain/Loss	on Client Investr	ment (Including	Reinvestments)		\$6,69	7.34		
PIMCO FUNDS PIMCO INCOME FD CLASS A									
PONAX On Reinvestment									
Acquired 02/22/17 L nc		40,885.26500	12.16	497,164.82		455,870.70	-41,294.12		
Acquired 02/23/17 L nc Acquired 03/01/17 L nc		3,284.07200 51.01600	12.18 12.20	40,000.00 622.40		36,617.40 568.83	-3,382.60 -53.57		
Acquired 04/03/17 L nc Acquired 05/01/17 L nc		238.92700 239.31200	12.24 12.27	2,924.47		2,664.04 2,668.33	-260.43 -268.03		
Acquired 06/01/17 L nc		238.95600	12.34	2,936.36 2,948.72		2,664.36	-284.36		
Acquired 07/03/17 L nc Acquired 07/31/17 L		239.75400 28,294.26000	12.34 12.37	2,960.96 350,007.00		2,673.26 315,481.00	-287.70 -34,526.00		
Acquired 02/19/19 L		12,562.81400	11.94	150,007.00		140,075.36	-9,931.64		
Acquired 03/25/19 L Acquired 05/01/19 S		8,333.33300 8,298.75500	12.00 12.05	100,007.00 100.007.00		92,916.66 92,531.11	-7,090.34 -7,475.89		
Acquired 01/24/20 S		5,128.20500	12.09	62,007.00		57,179.47	-4,827.53		
Reinvestments L Reinvestments S		7,719.09700 6,195.86300	12.10 11.92	93,434.10 73,862.24		86,067.97 69,083.87	-7,366.13 -4,778.37		
		5,.00.0000	52	. 0,002.2 1		00,000.07	.,		

APRIL 1, 2020 - APRIL 30, 2020 ACCOUNT NUMBER: 4809-6407

Mutual Funds

Open End Mutual Funds continued

Opon =								ESTI	MATED
DESCRIPTION	% OF ACCOUNT	QUANTITY	ADJ PRICE/ ORIG PRICE	ADJ COST/ ORIG COST	CURRENT PRICE	CURRENT MARKET VALUE	UNREALIZED GAIN/LOSS	ANNUAL INCOME	ANNUAL YIELD (%)
Total	63.73	121,709.62900	\$12.15	\$1,478,889.07	11.1500	\$1,357,062.36 -	·\$121,826.71	\$80,706	5.95
		estment (Excluding on Client Investm				\$1,311,592 \$45,469			
PIMCO FDS PAC INVT MGMT SER TOTAL RETURN FD CL A PTTAX On Reinvestment Acquired 03/16/20 S Reinvestments S		14,447.13700 16.14700	10.47 10.48	151,261.52 169.38		154,006.47 172.13	2,744.95 2.75		
Total	7.24	14,463.28400	\$10.47	\$151,430.90	10.6600	\$154,178.60	\$2,747.70	\$4,368	2.83
		estment (Excluding on Client Investm				\$151,26 ² \$2,917			
PIMCO FDS PAC INVT MGM LOW DURATION FD CL A PTLAX On Reinvestment Acquired 03/16/20 S Reinvestments S		5,669.34200 6,77100	9.72 9.72	55,106.00 65.88		55,729.63 66.56	623.63 0.68		
Total	2.62	5,676.11300	\$9.72	\$55,171.88	9.8300	\$55,796.19	\$624.31	\$1,589	2.85
	Client Investment (Excluding Reinvestments) Gain/Loss on Client Investment (Including Reinvestments)		\$55,106.00 \$690.19						
PIMCO FDS PAC INVT MGMT SER STOCKPLUS FD CLASS A PSPAX On Reinvestment Acquired 03/16/20 S	2.42	6,233.93600	6.71	41,829.71	8.2500	51,429.97	9,600.26	3,335	6.48
PIMCO FDS PAC INVT MGT SER STOCKSPLUS ABSOLUTE RETURN FD CL A PTOAX On Reinvestment Acquired 12/21/18 L Reinvestments L		18,454.44100 256.36100	8.67 9.51	160,007.00 2,440.06		173,656.29 2,412.35	13,649.29 -27.71		
Reinvestments S		1,751.40100	10.15	17,785.98		16,480.69	-1,305.29		



APRIL 1, 2020 - APRIL 30, 2020 ACCOUNT NUMBER: 4809-6407

Mutual Funds

Open End Mutual Funds continued

•								ESTIN	MATED
DESCRIPTION	% OF ACCOUNT	QUANTITY	ADJ PRICE/ ORIG PRICE	ADJ COST/ ORIG COST	CURRENT PRICE	CURRENT MARKET VALUE	UNREALIZED GAIN/LOSS	ANNUAL INCOME	ANNUAL YIELD (%)
Total	9.04	20,462.20300	\$8.81	\$180,233.04	9.4100	\$192,549.33	\$12,316.29	\$13,137	6.82
		stment (Excluding on Client Investm	-	,		\$160,00 \$32,54			
VANGUARD INDEX VANGUARD 500 INDEX FD ADMIRAL SHS VFIAX On Reinvestment Acquired 04/28/14 L nc Acquired 03/22/17 L nc Acquired 06/23/17 L nc Reinvestments L Reinvestments S		724.42800 3.36600 3.29400 25.69900 14.77300	172.54 216.29 224.70 248.03 273.68	125,000.00 728.05 740.17 6,374.31 4,043.13		194,972.54 905.93 886.55 6,916.62 3,976.01	69,972.54 177.88 146.38 542.31 -67.12		
Total	9.75	771.56000	\$177.41	\$136,885.66	269.1400	\$207,657.65	\$70,771.99	\$4,092	1.97
	Client Investment (Excluding Reinvestments) Gain/Loss on Client Investment (Including Reinvestments)		\$126,468.22 \$81,189.43						
Total Open End Mutual Funds	99.79		,	\$2,162,496.30		\$2,124,900.03	-\$37,596.27	\$114,009	5.37
Total Mutual Funds	99.79			\$2,162,496.30		\$2,124,900.03	-\$37,596.27	\$114,009	5.37

nc Cost information for this tax lot is not covered by IRS reporting requirements. Unless indicated, cost for all other lots will be reported to the IRS.

Activity detail

Income and distributions

DATE	ACCOUNT TYPE	TRANSACTION	QUANTITY	DESCRIPTION	PRICE	AMOUNT
04/01	Cash	DIVIDEND		PIMCO FDS INCOME FD INSTL CL 033120 9,478.98300 AS OF 3/31/20		526.16

APRIL 1, 2020 - APRIL 30, 2020 ACCOUNT NUMBER: 4809-6407

Activity detail continued

Income	and distributions					
DATE	ACCOUNT TYPE	TRANSACTION	QUANTITY	DESCRIPTION	PRICE	AMOUNT
04/01	Cash	DIVIDEND	PIMCO FUNDS PIMCO INCOME FD CLASS A 033120 121,140.39900 AS OF 3/31/20			6,238.76
04/01	Cash	DIVIDEND		PIMCO FDS PAC INVT MGMT SER TOTAL RETURN FD CL A 033120 14,447.13700 AS OF 3/31/20		169.38
04/01	Cash	DIVIDEND		PIMCO FDS PAC INVT MGM LOW DURATION FD CL A 033120 5,669.34200 AS OF 3/31/20		65.88
04/01	Cash	DIVIDEND		PIMCO INTERNATIONAL BOND FUND US DOLLAR HEDGED CLASS A 033120 5,268.26000 AS OF 3/31/20		41.99
04/01	Cash	DIVIDEND		PIMCO INVESTMENT GRADE CREDIT BOND FUND A 033120 14,474.78700 AS OF 3/31/20		243.65
04/30	Cash	INTEREST		STANDARD BANK DEPOSIT 043020 4,448		0.04
				Total Income and distributions:		\$7,285.86
Securit	ies purchased					
DATE	ACCOUNT TYPE	TRANSACTION	QUANTITY	DESCRIPTION	PRICE	AMOUNT
04/01	Cash	REINVEST DIV	48.00700	48.00700 PIMCO FDS INCOME FD INSTL CL REINVEST AT 10.960		-526.16
04/01	Cash	REINVEST DIV	569.23000	PIMCO FUNDS PIMCO INCOME FD CLASS A REINVEST AT 10.960		-6,238.76



APRIL 1, 2020 - APRIL 30, 2020 ACCOUNT NUMBER: 4809-6407

Activity detail continued

Securities purchased

DATE	ACCOUNT TYPE	TRANSACTION	QUANTITY	DESCRIPTION	PRICE	AMOUNT
04/01	Cash	REINVEST DIV	16.14700	PIMCO FDS PAC INVT MGMT SER TOTAL RETURN FD CL A REINVEST AT 10.490		-169.38
04/01	Cash	REINVEST DIV	6.77100	PIMCO FDS PAC INVT MGM LOW DURATION FD CL A REINVEST AT 9.730		-65.88

Total Securities purchased:

-\$7,000.18

Cash sweep activity

Our Cash Sweep program allows you to earn a return on the idle cash balances in your account by automatically investing such balances into one of our cash sweep options. These 'sweep transactions' may represent a net amount for the day and occur on settlement date. The following section displays transfers into and out of your sweep option. Transactions displayed here are Transfer To, Transfer From and Reinvested Dividends and Interest. These transaction amounts are not included in your cash flow summary.

DATE	TRANSACTION	DESCRIPTION	AMOUNT	DATE	TRANSACTION	DESCRIPTION	AMOUNT
04/01		BEGINNING BALANCE	4,163.14	04/30	REINVEST INT	STANDARD BANK DEPOSIT	0.04
04/02	TRANSFER TO	STANDARD BANK DEPOSIT	285.64	04/30		ENDING BALANCE	4,448.82

Bank Deposits Through Teller

April 1 - April 30

Wells Fargo Bank, N.A. (Member FDIC)

Account number 1066761436

Questions? Call us at 1-800-266-6263

Deposits made in a bank branch on the last business day of the month will typically appear on your next statement.

DATE	TRANSACTION	DESCRIPTION	AMOUNT	BANK BALANCE
04/01		BEGINNING BALANCE		\$0.00

APRIL 1, 2020 - APRIL 30, 2020 ACCOUNT NUMBER: 4809-6407

Bank Deposits Through Teller continued

DATE	TRANSACTION	DESCRIPTION	AMOUNT BANK BALANC
04/30		ENDING BALANCE	\$0.00