



WELLS FARGO ADVISORS

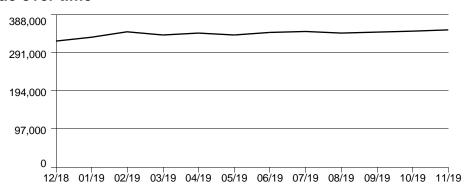
THE OPRA FOUNDATION

NOVEMBER 1, 2019 - NOVEMBER 30, 2019 ACCOUNT NUMBER: 2188-6115

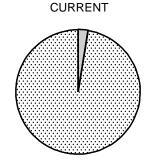
Progress summary

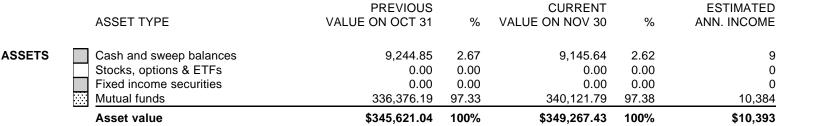
Closing value	\$349,267.43	\$349,267.43
Change in value	3,746.39	28,615.98
Securities withdrawn	0.00	0.00
Cash withdrawn	-100.00	-9,303.22
Securities deposited	0.00	0.00
Cash deposited	0.00	9,000.00
Opening value	\$345,621.04	\$320,954.67
	THIS PERIOD	THIS YEAR

Value over time



Portfolio summary





SNAPSHOT

-5,850.01

-\$2,287.80

THE OPRA FOUNDATION

NOVEMBER 1, 2019 - NOVEMBER 30, 2019 ACCOUNT NUMBER: 2188-6115

0.00

\$0.00

Cash flow summary			THIS PERIOD	THIS YEAR
•	Opening value of cash and sweep balances		\$9,244.85	_
	Income and distributions		772.33	8,904.65
	Other additions		0.00	9,000.00
	Net additions to cash		\$772.33	\$17,904.65
	Withdrawals by check		-100.00	-9,303.22
	Securities purchased		-771.54	-8,885.01
	Net subtractions from cash		-\$871.54	-\$18,188.23
	Closing value of cash and sweep balances		\$9,145.64	
Income summary *			THIS PERIOD	THIS YEAR
TAXABLE	Money market/sweep funds		0.79	19.64
	Ordinary dividends and ST capital gains		771.54	8,078.52
	Total taxable income		\$772.33	\$8,098.16
	Total federally tax-exempt income		\$0.00	\$0.00
	Total income		\$772.33	\$8,098.16
	* Certain distributions made in the current year are reported as p Summary totals.	rior year income according to If	RS regulations. This may cause a difference be	tween Cash Flow and Income
Gain/loss summary		UNREALIZED	THIS PERIOD REALIZED	THIS YEAR REALIZED
	Short term (S)	3,562.21	0.00	0.00

Long term (L)

Total

0.00

\$0.00





SNAPSHOT

THE OPRA FOUNDATION

NOVEMBER 1, 2019 - NOVEMBER 30, 2019 ACCOUNT NUMBER: 2188-6115

Your Financial Advisor

THE PATTERSON MATOLA ALEXANDER & 6515 LONGSHORE LOOP ROSE PRIVATE WEALTH MGMT GROUP STE 200

Phone: 614-764-2040 / 800-446-4260 DUBLIN, OH 43017

Account profile

Full account name: THE OPRA FOUNDATION Account type: Brokerage Cash Services

Brokerage account number: 2188-6115
Brokerage Cash Services number: 7149855285
Tax status: Non-Profit

Investment objective/Risk tolerance:* MODERATE INCOME Time horizon:* MODERATE (5-10 YEARS)

Liquidity needs:* MODERATE
Cost Basis Election: First in, First out

Sweep option: STANDARD BANK DEPOSIT

Available funds

Your total available funds	\$9,145.64
Available for loan	0.00
Money market and sweep funds	9,145.64
Cash	0.00

Client service information

Client service: 800-266-6263 En español: 800-326-8977

Website: www.wellsfargoadvisors.com

For your consideration

Go paperless. Accessing your account documents online is easy, secure, and costs nothing. Sign on to **wellsfargoadvisors.com** with your Access Online Username and Password, select **Statements & Docs**, and then click on the **Delivery Preferences** Quick Link. Choose **Electronic Delivery** to go paperless or select specific account documents for electronic delivery. If you do not have a Username and Password, visit **wellsfargoadvisors.com/signup** or call 1-877-879-2495 for enrollment assistance.

Document delivery status

	Paper	Electronic
Statements:	X	
Trade confirmations:	Χ	
Tax documents:	Χ	
Shareholder communications:	X	
Other documents:	X	

^{*}For more information, please visit us at: www.wellsfargoadvisors.com/disclosures

NOVEMBER 1, 2019 - NOVEMBER 30, 2019 ACCOUNT NUMBER: 2188-6115

Portfolio detail

Cash and Sweep Balances

Sweep Balances - You have the right, in the course of normal business operations, to withdraw balances in the Bank Deposit Sweep Program(s) or redeem shares of the money market mutual fund used in the sweep, subject to any open commitments in any of your accounts and have the proceeds returned to your accounts or remitted to you. Note, however, that as required by federal banking regulations, the banks in the Bank Deposit Sweep Program(s) reserve the right to require seven days prior notice before permitting a transfer out of the Bank Deposit Sweep Program(s). In addition, the money market mutual funds in the sweep reserve the right to require one or more day's prior notice before permitting withdrawals.

Standard Bank Deposit Sweep - Consists of monies held at Wells Fargo Bank, N.A. and (if amounts exceed \$250,000) at one Wells Fargo affiliated bank.

Expanded Bank Deposit Sweep - Consists of monies held at Wells Fargo Bank, N.A. and (if amounts exceed \$250,000) at one or more Wells Fargo affiliated or nonaffiliated banks.

Brokered Liquid Deposit - Consists of monies held at one or more nonaffiliated and Wells Fargo affiliated banks.

Assets in the Bank Deposit Sweep Program and Brokered Liquid Deposit are not covered by SIPC, but are instead eligible for FDIC insurance of up to \$250,000 per depositor, per

institution, in accordance with FDIC rules. For additional information, please contact Your Financial Advisor.

DESCRIPTION	% OF ACCOUNT	ANNUAL PERCENTAGE YIELD EARNED*	CURRENT MARKET VALUE	ESTIMATED ANNUAL INCOME	
STANDARD BANK DEPOSIT	2.62	0.10	9,145.64	9.00	
Interest Period 11/01/19 - 11/30/19					
Total Cash and Sweep Balances	2.62		\$9,145.64	\$9.00	-

^{*} APYE measures the total amount of the interest paid on an account based on the interest rate and the frequency of the compounding during the interest period. The annual percentage yield earned is expressed as an annualized rate, based on a 365 day year.

Mutual Funds

If a portion of your fund position was converted, the 'Client Investment' value may include reinvestments from previously held positions.

Open End Mutual Funds

Open End Mutual Fund shares are priced at net asset value. Estimated Annual Income and Yield refer to Dividends and Interest Income only, and typically do not reflect Total return.

								ESTIN	MATED
DESCRIPTION	% OF ACCOUNT	QUANTITY	ADJ PRICE/ ORIG PRICE	ADJ COST/ ORIG COST	CURRENT PRICE	CURRENT MARKET VALUE	UNREALIZED GAIN/LOSS	ANNUAL INCOME	ANNUAL YIELD (%)
DFA US SMALL CAP VALUE CL I DFSVX On Reinvestment Acquired 01/26/17 L nc Acquired 03/31/17 L nc Acquired 06/30/17 L nc Reinvestments L Reinvestments S		523.13900 0.22400 1.06600 31.34800 42.26600	36.52 36.74 36.59 37.73 30.80	19,108.31 8.23 39.01 1,183.04 1,302.01		17,697.79 7.58 36.06 1,060.50 1,429.86	-1,410.52 -0.65 -2.95 -122.54 127.85		



NOVEMBER 1, 2019 - NOVEMBER 30, 2019 ACCOUNT NUMBER: 2188-6115

Mutual Funds

Open End Mutual Funds continued

·								ESTI	MATED
DESCRIPTION	% OF ACCOUNT	QUANTITY	ADJ PRICE/ ORIG PRICE	ADJ COST/ ORIG COST	CURRENT PRICE	CURRENT MARKET VALUE	UNREALIZED GAIN/LOSS	ANNUAL INCOME	ANNUAL YIELD (%)
Total	5.79	598.04300	\$36.19	\$21,640.60	33.8300	\$20,231.79	-\$1,408.81	\$225	1.11
		stment (Excludin on Client Investr		nts) Reinvestments)		\$19,159 \$1,076			
HARBOR FD INTL FD INSTL CL HAINX On Reinvestment Acquired 01/26/17 L nc Reinvestments L		173.76600 10.97200	62.58 67.11	10,875.57 736.42		6,928.05 437.45	-3,947.52 -298.97		
Reinvestments S		118.66200	33.77	4,008.40		4,731.05	722.65		
Total	3.46	303.40000	\$51.48	\$15,620.39	39.8700	\$12,096.55	-\$3,523.84	\$252	2.08
		stment (Excludin on Client Investr		nts) Reinvestments)		\$10,879 \$1,220			
AMERICAN FUNDS NEW WORLD FUND CL F2 NFFFX On Reinvestment Acquired 01/26/17 L nc Reinvestments L Reinvestments S		192.25500 4.20200 5.27900	49.31 66.20 55.68	9,480.81 278.18 293.94		13,511.68 295.32 371.00	4,030.87 17.14 77.06		
Total	4.06	201.73600	\$49.83	\$10,052.93	70.2800	\$14,178.00	\$4,125.07	\$158	1.11
		stment (Excludin on Client Investr				\$9,480 \$4,69			
PIMCO FDS INCOME FD INSTL CL PIMIX On Reinvestment Acquired 01/26/17 L nc Acquired 02/01/17 L nc Acquired 03/01/17 L nc Acquired 04/03/17 L nc Acquired 05/01/17 L nc Acquired 06/01/17 L nc Acquired 07/03/17 L nc Reinvestments L Reinvestments S		485.14300 0.61400 2.20700 2.21100 2.21400 2.21200 2.22400 36.63700 30.45300	11.98 12.11 12.19 12.23 12.27 12.33 12.35 12.17 11.96	5,816.86 7.44 26.92 27.06 27.17 27.29 27.47 446.12 364.47		5,807.16 7.35 26.42 26.47 26.50 26.48 26.62 438.54 364.52	-9.70 -0.09 -0.50 -0.59 -0.67 -0.81 -0.85 -7.58 0.05		

NOVEMBER 1, 2019 - NOVEMBER 30, 2019 ACCOUNT NUMBER: 2188-6115

Mutual Funds

Open End Mutual Funds continued

								ESTIN	MATED
DESCRIPTION	% OF ACCOUNT	QUANTITY	ADJ PRICE/ ORIG PRICE	ADJ COST/ ORIG COST	CURRENT PRICE	CURRENT MARKET VALUE	UNREALIZED GAIN/LOSS	ANNUAL INCOME	ANNUAL YIELD (%)
Total	1.93	563.91500	\$12.01	\$6,770.80	11.9700	\$6,750.06	-\$20.74	\$376	5.57
		stment (Excluding on Client Investm				\$5,96 \$78	0.21 9.85		
PIMCO FUNDS PIMCO INCOME FD CLASS A PONAX On Reinvestment Acquired 02/22/17 L nc Acquired 03/01/17 L nc Acquired 05/01/17 L nc Acquired 05/01/17 L nc Acquired 06/01/17 L nc Acquired 07/03/17 L nc Acquired 07/03/17 L nc Reinvestments L Reinvestments S		9,266.40700 8.39900 38.95800 39.01900 38.96000 39.09600 643.18200 532.94100	12.16 12.20 12.24 12.26 12.34 12.34 12.17 11.96	112,679.51 102.47 476.85 478.76 480.77 482.83 7,832.38 6,378.33		110,918.89 100.54 466.33 467.06 466.35 467.98 7,698.90 6,379.28	-1,760.62 -1.93 -10.52 -11.70 -14.42 -14.85 -133.48 0.95		
Total	36.35	10,606.96200	\$12.15	\$128,911.90	11.9700	\$126,965.33	-\$1,946.57	\$6,564	5.17
	Client Inve	stment (Excluding	g Reinvestmer	nts)		\$114,70	1.19		
	Gain/Loss	on Client Investm	nent (Including	Reinvestments)		\$12,26	4.14		
PIMCO FDS PAC INVT MGMT SER SHORT TERM FD CLASS A PSHAX On Reinvestment Acquired 02/23/17 L nc Acquired 03/01/17 L nc Acquired 04/03/17 L nc Acquired 05/01/17 L nc Acquired 06/01/17 L nc Acquired 07/03/17 L nc Reinvestments L Reinvestments S		11,405.29500 2.22900 13.88600 13.25200 14.06300 15.57700 272.29200 319.17300	9.82 9.82 9.81 9.83 9.82 9.84 9.87 9.79	112,000.00 21.89 136.36 130.27 138.10 153.43 2,687.87 3,126.78		111,543.78 21.80 135.81 129.60 137.54 152.34 2,663.01 3,121.52	-456.22 -0.09 -0.55 -0.67 -0.56 -1.09 -24.86 -5.26		
Total	33.76	12,055.76700	\$9.82	\$118,394.70	9.7800	\$117,905.40	-\$489.30	\$2,809	2.38
		stment (Excluding on Client Investm				\$112,58 \$5,32			



NOVEMBER 1, 2019 - NOVEMBER 30, 2019 ACCOUNT NUMBER: 2188-6115

Mutual Funds

Open End Mutual Funds continued

-								EST	IMATED
DESCRIPTION	% OF ACCOUNT	QUANTITY	ADJ PRICE/ ORIG PRICE	ADJ COST/ ORIG COST	CURRENT PRICE	CURRENT MARKET VALUE	UNREALIZED GAIN/LOSS	ANNUAL INCOME	ANNUAL YIELD (%)
PGIM JENNISON MID-CAP GROWTH CL Z PEGZX On Reinvestment Acquired 01/26/17 L nc Reinvestments L Reinvestments S		782.45300 104.99000 342.26900	35.80 37.66 26.43	28,014.76 3,953.93 9,049.58		26,720.77 3,585.40 11,688.49	-1,293.99 -368.53 2,638.91		
Total	12.02	1,229.71200	\$33.36	\$41,018.27	34.1500	\$41,994.66	\$976.39	N/A	N/A
		stment (Excluding on Client Investm	•	,		\$28,014 \$13,979	-		
Total Open End Mutual Funds	97.38			\$342,409.59		\$340,121.79	-\$2,287.80	\$10,384	3.05
Total Mutual Funds	97.38			\$342,409.59		\$340,121.79	-\$2,287.80	\$10,384	3.05

nc Cost information for this tax lot is not covered by IRS reporting requirements. Unless indicated, cost for all other lots will be reported to the IRS.

Activity detail

Income and distributions

DATE	ACCOUNT TYPE	TRANSACTION	QUANTITY	DESCRIPTION	PRICE	AMOUNT
11/01	Cash	DIVIDEND		PIMCO FDS INCOME FD INSTL CL 103119 561.32100 AS OF 10/31/19		31.05
11/01	Cash	DIVIDEND		PIMCO FUNDS PIMCO INCOME FD CLASS A 103119 10,561.50800 AS OF 10/31/19		544.09
11/01	Cash	DIVIDEND		PIMCO FDS PAC INVT MGMT SER SHORT TERM FD CLASS A 103119 12,035.68500 AS OF 10/31/19		196.40

NOVEMBER 1, 2019 - NOVEMBER 30, 2019 ACCOUNT NUMBER: 2188-6115

Activity detail continued

Income	and	dietri	hution	
income	and	aistri	Dution	S

DATE	ACCOUNT TYPE	TRANSACTION	QUANTITY	DESCRIPTION	PRICE	AMOUNT
11/29	Cash	INTEREST		STANDARD BANK DEPOSIT 112919 9,144		0.79
				Total Income an	d distributions:	\$772.33
Withdra	awals by check					
Entries t	hat display a blank in	the expense code field are	checks generated by	y the firm based upon standing or	specific instructions that you have provided.	
DATE	ACCOUNT TYPE	CHECK NUMBER		DESCRIPTION	EXPENSE CODE	AMOUNT
11/21	Cash	0001011		TREAS STATE OF OHIO	Unspecified	-100.00
				Total Withdrawa	Is by check:	-\$100.00
Securit	ies purchased					
DATE	ACCOUNT TYPE	TRANSACTION	QUANTITY	DESCRIPTION	PRICE	AMOUNT
11/01	Cash	REINVEST DIV	2.59400	PIMCO FDS		-31.05
				INCOME FD INSTL CL REINVEST AT 11.970		
11/01	Cash	REINVEST DIV	45.45400	PIMCO FUNDS		-544.09
11/01	Casii	KEMVEST BIV	43.43400	PIMCO INCOME FD		-3-703
				CLASS A		
				REINVEST AT 11.970		
11/01	Cash	REINVEST DIV	20.08200	PIMCO FDS PAC INVT		-196.40
				MGMT SER SHORT TERM FD		
				CLASS A		
				REINVEST AT 9.780		A
				Total Securities	purcnasea:	-\$771.54

Cash sweep activity

Our Cash Sweep program allows you to earn a return on the idle cash balances in your account by automatically investing such balances into one of our cash sweep options. These 'sweep transactions' may represent a net amount for the day and occur on settlement date. The following section displays transfers into and out of your sweep option. Transactions displayed here are Transfer To, Transfer From and Reinvested Dividends and Interest. These transaction amounts are not included in your cash flow summary.

DATE	TRANSACTION	DESCRIPTION	AMOUNT	DA	E	TRANSACTION	DESCRIPTION	AMOUNT
11/01 11/21	TRANSFER FROM	BEGINNING BALANCE STANDARD BANK DEPOSIT	9,244.85 -100.00		29 30	REINVEST INT	STANDARD BANK DEPOSIT ENDING BALANCE	0.79 9,145.64





NOVEMBER 1, 2019 - NOVEMBER 30, 2019

ACCOUNT NUMBER: 2188-6115

Bank Deposits Through Teller

November 1 - November 30

Wells Fargo Bank, N.A. (Member FDIC)

Account number 7149855285

Questions? Call us at 1-800-266-6263

Deposits made in a bank branch on the last business day of the month will typically appear on your next statement.

DATE	TRANSACTION	DESCRIPTION	AMOUNT	BANK BALANCE
11/01		BEGINNING BALANCE		\$0.00
11/30		ENDING BALANCE		\$0.00

